

Housing Management Pane

Title:	West Hove & Portslade Area Housing Management Panel
Date:	4 December 2014
Time:	2.00pm
Venue	St Richards Church and Community Centre, Egmont Road, Hove, BN3 7FP
Members:	Councillors: Pissaridou (Chair), ; Ward Councillors for the Area, Delegates of Tenants Association in the area.

WEST HOVE & PORTSLADE AREA HOUSING MANAGEMENT PANEL

AGENDA

Part	One	Page
23	APOLOGIES	
24	MINUTES OF THE PREVIOUS MEETING	1 - 4
	Minutes of the meeting held on 23 September 2014 (copy attached).	
25	CHAIRMAN'S COMMUNICATIONS	
26	PERFORMANCE REPORT Q2 2014/15	5 - 24
	(copy attached).	
27	STAR SURVEY RESULTS	25 - 34
	(copy attached).	
28	DISCRETIONARY SCHEMES	35 - 44
	(copy attached).	
29	CITYWIDE PARKING ENFORCEMENT ON HRA LAND	45 - 48
	(copy attached).	
30	SHELTERED HOUSING STOCK REVIEW	49 - 60
	(copy attached).	
31	EDB REVIEW	61 - 64
	(copy attached).	
32	EDB OUTSTANDING WORK	65 - 74
	(copy attached).	
33	ITEMS FROM TENANT ONLY MEETING	75 - 80
	Responses to items raised at the Tenant Only Meeting held on 14 October 2014 (copy attached as 'blue pages').	
34	CITY WIDE REPORTS	81 - 122
	To <u>note</u> the minutes and reports of the following Committees and City Wide groups (copies attached):	
	A. High Rise Action Group;B. Leaseholder Action Group;C. Sheltered Housing Action Group;	

WEST HOVE & PORTSLADE AREA HOUSING MANAGEMENT PANEL

- D.
- E.
- Tenant Disability Network; Service Improvement Groups summary Brighton & Hove Seaside Community Homes. F.

35 ANY OTHER BUSINESS

BRIGHTON & HOVE CITY COUNCIL

WEST HOVE & PORTSLADE AREA HOUSING MANAGEMENT PANEL

2.00pm 23 SEPTEMBER 2014

MURIEL HOUSE

MINUTES

Present: Councillors Pissaridou (Chair) and Barnett

Representatives: Julie Fosberry (Ingram Crescent), Roy Crowhurst (Woods House), June Baker (Valley Road), Muriel Briault (North Portslade), Christine Holden (Muriel House), Ann Tizzard (Knoll)

Non-Voting Delegates: Neil Tideswell (Ingram Crescent), Chief Black Bear (Ingram Crescent), Vic Dodd (Ingram Crescent), Joe Macrae (North Portslade), Jill Isaacs (Muriel House), Mary Moore (Muriel House), Pat Weller (Knoll), Cecil Bateson (Muriel House)

Officers: Becky Purnell (Resident Involvement Manager), Brett Wells (Health & Safety Manager), John Peel (Democratic Services Officer), Ododo Dafe (Head of Income, Inclusion & Improvement), James Cryer (Partnering Manager- Mears), Pat Liddell (Resident Involvement Officer)

Guests:

12 APOLOGIES

12.1 Apologies were received from Councillors Cobb, Janio and Peltzer-Dunn, Nick Lewry and Jean Carter.

13 MINUTES OF THE PREVIOUS MEETING

- 13.1 **RESOLVED-** That the minutes of the previous meeting held on 31 July 2014 be approved and signed as the correct record.
- 13.2 The Panel representatives relayed the recent passing of Tina Urquhart and requested that this sad loss and Tina's dedication as a tenant representative be recorded.

14 ELECTIONS / STRENGTHENING AREA PANELS

14.1 Following elections conducted via anonymous electronic voting, representatives for the West area were elected to the following groups:

Involvement & Empowerment Group

Representative: Julie Fosberry

Deputy: Neil Tideswell, Christine Hilton

WEST HOVE & PORTSLADE AREA HOUSING MANAGEMENT 23 SPANEL

23 SEPTEMBER 2014

Business & Value for Money

Representative: Vic Dodd

Home Group

Deputy: Christine Hilton

Neighbourhood & Community

Representative: Neil Tideswell

Tenancy Group

Deputy: Vic Dodd

Area Panel Deputy Chair

Roy Crowhurst

Area Panel Task & Finish Group

Neil Tideswell

15 TENANCY POLICY 2014

- 15.1 The Panel considered a report that outlined the draft Tenancy Policy 2014 and request feedback and comments on the draft document.
- 15.2 Councillor Barnett stated that she was aware of many tenants who had not received a tenancy visit in the past three years. Furthermore, Councillor Barnett asked how visits could confirm that the occupier was the person listed as the resident and if tenancy photos were taken to confirm any unauthorised modifications.
- 15.3 The Performance & Improvement Officer clarified that tenancy visits had begun three years ago, was ongoing and that there had been a prioritisation of potentially vulnerable residents. The Performance & Improvement Officer added that any policy to take photographs would have to be consulted on with residents and was a matter under consideration. Furthermore, any tenants were required to provide identification as part of their application which was kept on file electronically.
- 15.4 Pat Weller asked if the council had an obligation to re-house those not eligible under succession rights.
- 15.5 The Performance & Improvement Officer answered that the council were sensitive to the individual circumstances of all tenants and undertook a Housing Needs Assessment in succession cases. Where that demonstrated a need, the council would assist in re-housing a tenant.
- 15.6 Pat Weller stated that she was disappointed that reports of housing fraud appeared not to have been followed up.
- 15.7 The Performance & Improvement Officer stated that it was complicated to provide feedback on this issue as it might impact on upon any investigation. The Performance & improvement Officer added that any investigation that led to conviction was reported widely.

WEST HOVE & PORTSLADE AREA HOUSING MANAGEMENT 23 SEPTEMBER 2014 PANEL

- 15.8 Pat Weller clarified that she was concerned that there was no acknowledgement to emails reporting fraud were acknowledged.
- 15.9 The Performance & Improvement Officer stated that she would follow this issue up.
- 15.10 **RESOLVED-** That the report be noted.

16 PERFORMANCE REPORT Q1 2014/15

- 16.1 The Head of Income, Inclusion & Improvement presented a report that covered Housing Management Performance during Quarter 1 of the 2014/15 financial year. The Head of Income, Inclusion & Improvement stated that the table provided figures and a RAG rating system against key performance indicators adding that the intention of the report was to provide Area Panels with information on Housing services performance and, as with previous versions of the report, comments and feedback on its presentation was welcomed to improve future versions.
- 16.2 Roy Crowhurst asked why there had been a significant increase in cancelled repair jobs.
- 16.3 The Partnering Manager, Mears clarified that the majority of cancelled repair jobs were due to a change in the time of the appointment on behalf of the tenant. He added that the reasons were analysed by the Core Group and Partnership Group and there was no cost implication in cancellation.
- 16.4 **RESOLVED-** That the report be noted.

17 SPRINKLERS HIGH RISE BLOCKS

- 17.1 The Panel considered a report that provided information on pilots for the retro fitting of sprinkler systems in high rise buildings. The pilots had been commissioned in response to a Rule 43 letters from the coroner's office and conducted with East Sussex Fire & Rescue Service.
- 17.2 **RESOLVED-** That the report be noted.

18 ITEMS FROM TENANT ONLY MEETING

- 18.1 (Item 2- Scaffolding at Woods House) Julie Fosberry stated that there had been significant problems at Ingram Crescent where scaffolding had been put up for 5 weeks and no work carried out.
- 18.2 The Partnering Manager, Mears clarified that Mears were currently reviewing their contracts and procedures in this area. HE added that they were also examining the possibility of penalty charges for scaffolding left up longer than agreed.

WEST HOVE & PORTSLADE AREA HOUSING MANAGEMENT 23 SEPTEMBER 2014

PANE	iL
18.3	RESOLVED- That the response provided to the issues raised from the Tenant Only meeting be noted.
19	COMMUNITY INTEREST COMPANY (FOR INFORMATION)
19.1	RESOLVED- That the Panel notes the information provided regarding CIC's.
20	CITY WIDE REPORTS
20.1	RESOLVED- That the minutes and reports of the various Citywide groups be noted.
The m	neeting concluded at 3.30pm
Signe	d Chair

day of

Dated this

Area Panels: December 2014

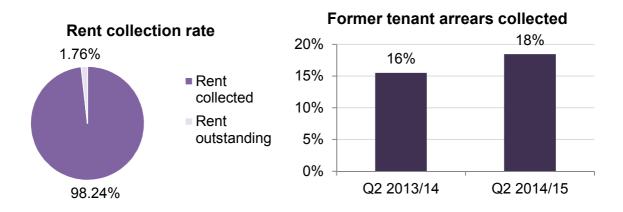
Summary: Housing Management Performance Report ~ Quarter 2 2014/15

Background

The Housing Management Performance Report covers quarter two of the financial year 2014/15. The Area Panel is asked to note and comment upon the report before it goes to Housing Committee. This summary provides performance highlights for the quarter, taken from the full report.

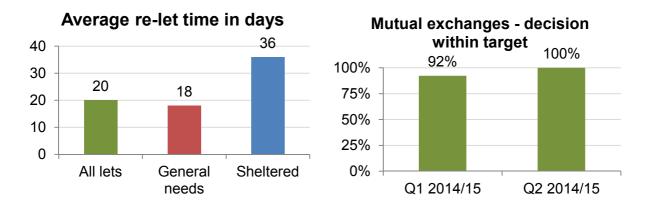
Rent collection and current arrears

- Forecasted rent collection rate of 98.24% for the end of the financial year
- Improved collection rate of former tenants' arrears (18%) compared to same time last year (16%)



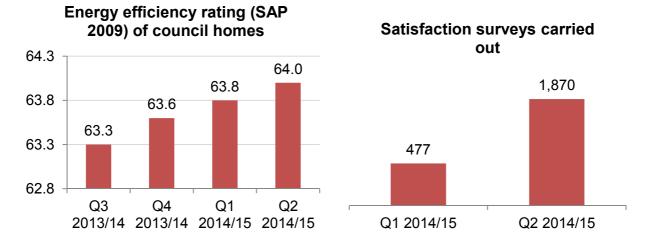
Empty home turnaround time and mutual exchanges

- 159 homes let, taking an average of 20 days (or 38 days including major works)
- 100% of decisions on mutual exchange applications made within 42 days, up from 92% last quarter
- 141 under occupiers affected by welfare reforms have moved since April 2013 (90 through transfer, 51 through a mutual exchange)



Property & Investment

- Carried out 1,870 satisfaction surveys, more than three times as many during the previous quarter (477)
- Overall energy efficiency rating of council dwellings continues to improve
- 70% of calls to the Repairs Helpdesk answered within 20 seconds

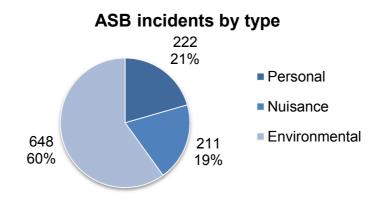


Estates Service

- 99% of cleaning tasks completed (13,422 total tasks during the quarter)
- 99% of bulk waste removed in time
- 99% of lights replacements/repairs completed in time

Anti-social behaviour (ASB)

- 190 open cases at the end of the quarter
- 93 cases closed
- 1 ASB eviction during the quarter
- 1,081 incidents reported to staff



Tenancy Fraud

- 3 cases investigated and closed
- None resulted in eviction

AREA PANEL

Agenda Item

Brighton & Hove City Council

Subject: Housing Management Performance Report

Quarter 2 2014/15

Date of Meetings: 1, 3, 4 & 8 December 2014

Contact Officer: Name: Ododo Dafé Tel: (01273) 293201

Email: ododo.dafe@brighton-hove.gov.uk

1. SUMMARY AND POLICY CONTEXT:

1.1 This Housing Management Performance Report covers the second quarter of the financial year 2014/15.

2. **RECOMMENDATIONS**:

2.1 That the Area Panels note and comment on the draft report before it goes to Housing Committee.

3. RELEVANT BACKGROUND INFORMATION/CHRONOLOGY OF KEY EVENTS:

3.1 The report continues the use of the 'RAG' rating system of red, amber and green traffic light symbols to provide an indication of performance, and also trend arrows to provide an indication of movement from the previous quarter. Explanations of performance have been provided for indicators which are red or amber.

3.2 Key to symbols used in the report:

Status	Trend		
Performance is below target (red)	R	Poorer than previous reporting period	•
Performance is close to achieving target, but in need of improvement (amber)	A	Same as previous reporting period	*
Performance is on or above target (green)	G	Improvement on previous reporting period	1

- 3.3 The report includes benchmarking figures from Housemark to compare our performance with other housing providers. Unless stated otherwise, all figures represent the top 25% of performers during the year 2013/14 and benchmark against our peer group of the following housing providers:
 - Bristol City Council
 - Derby Homes
 - Enfield Homes
 - Hounslow Homes
 - London Borough of Croydon
 - London Borough of Wandsworth
 - North Tyneside Council
 - Norwich City Council
 - Plymouth Community Homes
 - Southampton City Council
 - Thurrock Borough Council

This group comprises local authorities and ALMOs (Arms Length Management Organisations) who share similar characteristics including deprivation levels, stock size and proportion of flats compared to houses.

4.0 Rent collection and current arrears

As the indicators and targets below are year-end, rather than for each quarter, no traffic lights or trend arrows will be applied until the quarter four 2014/15 report. However, the seven evictions carried out so far in 2014/15 were long-standing cases where arrears had built up over a number of years to reach a point (around £3,500 on average) where the Courts no longer showed any leniency to the tenants. This is why the number of evictions is higher relative to 2013/14.

	Performance Indicator	Target 2014/15	Q2 2013/14	Year end 2013/14	Q2 2014/15	Bench mark
1	Rent collected as proportion of rent due for	98.66%	98.37%	98.31%	98.24%	
'	the year (projected rate)	00.0070	(£49.9m of £50.7m)	(£49.8m of £50.7m)	(£51.2m of £52.2m)	-
	Tenants with more than	/	3.26%	3.57%	4.04%	
2	seven weeks rent arrears	2.85%	(381 of 11,687)	(415 of 11,619)	(468 of 11,576)	-
			26.09%	25.89%	25.79%	
3	3 Tenants in arrears	N/A	(3,049 of 11,687)	(3,008 of 11,619)	(2,985 of 11,576)	-
	Tenants in arrears served	27.02%	11.71%	26.79%	9.88%	
4	4 a Notice of Seeking Possession		(357 of 3,049)	(806 of 3,008)	(295 of 2,985)	-
	Households evicted	Less	0.00%	0.04%	0.06%	
5	because of rent arrears*	than 0.29%	(0 of 11,687)	(5 of 11,619)	(7 of 11,576)	0.2%
	Rent loss due to empty		0.92%	1%	1.04%	
6	dwellings	1.6%	(£459k of £49.8m)	(£495k of £49.7m)	(£529k of £51.0m)	1%
	Former tenant arrears		15.51%	34.66%	18.46%	
7	collected	18%	(£80k of £513k)	(£166k of £478k)	(£101k of £545k)	-
	Rechargeable debt		6.85%	12.08%	6.37%	
8	collected	11%	(£16k of £228k)	(£31k of £255k)	(£19k of £292k)	-

4.0.1 Percentage of rent collected as proportion of rent due each year by area

	Area	Q2 2013/14	Year end 2013/14	Q2 2014/15
	North (includes Sheltered	98.95%	98.87%	98.83%
1	housing)	(£14.2m of £14.4m)	(£14.2m of £14.4m)	(£14.6m of £14.8m)
2		98.57%	98.57%	98.51%
	West	(£10.1m of £10.3m)	(£10.1m of £10.3m)	(£10.4m of £10.5m)
	Central	98.59%	98.53%	98.43%
3		(£9.3m of £9.5m)	(£9.3m of £9.4m)	(£9.6m of £9.7m)
		97.62%	97.54%	97.44%
4	East	(£16.2m of £16.6m)	(£16.2m of £16.6m)	(£16.7m of £17.1m)
		98.37%	98.31%	98.24%
5	All areas	(£49.9m of £50.7m)	(£49.8m of £50.7m)	(£51.2m of £52.2m)

4.0.2 A table presenting information relating to the impact of the reduction in Housing Benefit for under occupying households is attached as Appendix 1.

4.1 Empty home turnaround time and mutual exchanges

(Performance Indicator indicators are in calendar days)	Target 2014/15	Q2 2013/14	Year end 2013/14	Q2 2014/15	Status against target	Trend since last quarter	Bench mark
1	Average re-let time in calendar days (excluding time spent in major works)	18	23	19	20	A	⇔	23
1a	as above for general needs properties	-	19	16	18	-	-	-
1b	as above for sheltered properties	-	46	34	36	-	-	-
2	Average re-let time in calendar days (including time spent in major works)	45	41	51	38	G	•	37
2a	as above for general needs properties	-	39	54	38	-	-	-
2b	as above for sheltered properties	-	48	38	38	-	-	-
3	Decisions on mutual exchange applications made within government target of 42 calendar days	90%	-	-	100% (28 of 28)	G	1	-

- 4.1.1 As of quarter one, two indicators are on target and one is near target:
 - Average re-let time excluding time spent in major works: Overall performance remains at 20 days, missing the 18 day target. This is because the average sheltered re-let time remains high (36 days) and the general needs re-let time, although within target, has increased since the last quarter (from 15 to 18 days). The general needs re-let time is skewed by one property which took 201 days as it was ready to let but was held onto as part of an ASB Court case, for a potential transfer. Sheltered properties are typically more difficult to let than general needs properties, due to their smaller size and fewer applicants meeting the criteria. Nonetheless, the average re-let time for sheltered properties is a significant improvement on the previous quarter (45 days).
- 4.1.2 A table presenting a summary of 54 dwellings that have been empty for six weeks or more is attached as Appendix 2, in order to provide a recent picture of long-term empty council properties across the city.

4.2 **Property & Investment**

F	Performance Indicator	Target 2014/15	Q2 2013/14	Year end 2013/14	Q2 2014/15	Status against target	Trend since last quarter	Bench mark
1	Emergency repairs completed in time	99%	99.83% (2,970 of 2,975)	99.77% (1,261 of 11,287)	99.47% (2,238 of 2,250)	G	1	99%
2	Routine repairs completed in time	98.5%	99.85% (7,499 of 7,510)	99.80% (28,276 of 28,332)	99.79% (6,066 of 6,079)	G	1	98%
3	Average time to complete routine repairs (calendar days)	15 days	12 days	14 days	15 days	G	⇔	-
4	Appointments kept by contractor	95%	94.23% (6,987 of 7,415)	95.47% (27,579 of 28,889)	97.71% (6,574 of 6,728)	G	1	99%
5	Tenant satisfaction with repairs (respondents during the quarter who were very satisfied or fairly satisfied)	96%	99.03% (1,735 of 1,752)	99.09% (5,525 of 5,576)	92.89% (1,737 of 1,870)	R	1	95%
6	Responsive repairs passing post-inspection	95%	94.95% (715 of 753)	94.08% (4,023 of 4,276)	99.06% (736 of 743)	G	1	-
7	Repairs completed at first visit	85% (TBD)	-	-	93.62% (7,797 of 8,328)	G	1	95%
8	Cancelled repair jobs	Under 5%	4.03% (410 of 10,174)	3.26% (1,362 of 44,598)	4.83% (472 of 9,782)	G	1	-
9	Dwellings meeting Decent Homes Standard	100%	98.26% (11,688 of 11,895)	100% (11,827 of 11,827)	99.97% (11,723 of 11,726)	A	-	100%
10	Energy efficiency rating of homes (SAP 2009)	63.9	63.0	63.6	64.0	G	1	-
11	Planned works passing post-inspection	97%	99.70% (336 of 337)	99.15% (1,163 of 1,173)	100% (321 of 321)	G	1	-
12	Stock with a gas supply with up-to-date gas certificates	100%	99.99% (10,374 of 10,375)	99.91% (10,284 of 10,293)	99.75% (10,245 of 10,271)	A	1	100%
13	Empty properties passing post-inspection	98%	100% (159 of 159)	99.54% (655 of 658)	100% (187 of 187)	G	1	-
14	Lifts – average time taken (hours) to respond	2h 30m	4h 09m	2h 59m	1h 49m	G	1	-

F	Performance Indicator	Target 2014/15	Q2 2013/14	Year end 2013/14	Q2 2014/15	Status against target	Trend since last quarter	Bench mark
15	Lifts restored to service within 24 hours	95%	94% (201 of 214)	96% (664 of 692)	96% (152 of 158)	G	1	-
16	Lifts – average time to restore service when not within 24 hours	7 days	-	9 days	4 days	G	*	-
17	Repairs Helpdesk - calls answered	90%	-	-	94% (18,372 of 19,443)	G	*	-
18	Repairs Helpdesk - calls answered within 20 seconds	75%	-	-	70% (12,901 of 18,372)	4	•	-
19	Repairs Helpdesk - longest wait time	5 mins	-	-	12 mins	4	1	-

N.B. The target for 'repairs completed at first visit' is marked as 'TBD' (to be decided) because it was initially set at 85%, based on guidance from Housemark, but as performance for the second quarter (94%) is well above this a higher target of 95% is being considered.

4.2.1 As of quarter two, 15 indicators are on target, four are near target, and one is below target. The indicator below target is:

• Tenant satisfaction with repairs

The percentage of tenants satisfied with repairs has improved to 93% and the number of satisfaction surveys carried out has increased to 1,870 since the last quarter (from 477). Furthermore, the way surveys are carried out has been changed to make greater use of telephone calls, online surveys and residents contacting other residents. This is combined with a change to collect information from each resident around what they thought could have been done better. This valuable feedback has indicated a need to focus on communication and some cases of technical quality and finishing which will be addressed directly with operatives and sub-contractors at review meetings.

The indicators near target are:

Dwellings meeting Decent Homes standard

As of 30th September, three properties out of 11,726 were found to be non-decent, and works are underway to bring these properties to the Brighton & Hove Decent Homes Standard.

Stock with a gas supply with up-to-date gas certificates As of 30th September, 26 properties did not have safety certificates, and all tenants were referred to Housing Customer Services. The council and both

gas contractors are working together to reduce the time taken to gain access to properties.

• Repairs Helpdesk - calls answered within 20 seconds

Although the target was missed by 5% during quarter, this is being addressed through recruiting additional staff to increase availability during busy times. From October the number of full-time call-handling posts has increased from five to eight.

• Repairs Helpdesk - longest wait time

The longest waiting time during quarter two was 12 minutes and occurred on Monday 28th July. Additional staff have been being recruited to improve ease of contact for residents, as per the paragraph above.

4.3 Estates Service

	Performance Indicator	Target 2014/15	Q2 2013/14	Year end 2013/14	Q2 2014/15	Status against target	Trend since last quarter
1	Cleaning quality inspection pass rate	98%	99% (200 of 202)	99% (723 of 729)	99% (180 of 181)	G	1
2	Neighbourhood Response Team (minor repairs) quality inspection pass rate	99%	100% (206 of 206)	100% (821 of 823)	100% (152 of 152)	G	\Leftrightarrow
3	Cleaning tasks completed	98%	99% (14,500 of 14,646)	98% (54,602 of 55,766)	99% (13,282 of 13,422)	G	⇔
4	Bulk waste removed within 7 working days	98%	94% (667 of 707)	96% (2,786 of 2,889)	99% (727 of 733)	G	⇔
5	Light replacements/repairs completed within 3 working days	99%	98% (413 of 423)	98% (2,180 of 2,216)	99% (424 of 429)	G	
6	Neighbourhood Response Team jobs completed within 3 working days	96%	95% (1,437 of 1,513)	96% (5,936 of 6,182)	98% (1,658 of 1,692)	G	1
7	Graffiti removals completed within 3 working days	80%	100% (11 of 11)	86% (31 of 36)	100% (9 of 9)	G	⇔

N.B. There are no comparable benchmark figures for the above indicators on Housemark.

4.4 Anti-social behaviour (ASB)

	Performance Indicator	Q2 2013/14	Year end 2013/14	Q2 2014/15	Bench mark*
1	Cases closed without need for legal action	95% (109 of 115)	96% (477 of 495)	97% (90 of 93)	98%
2	Cases closed resulting in legal action	5% (6 of 115)	4% (18 of 495)	3% (3 of 93)	2%
3	Cases closed without eviction	96% (110 of 115)	98% (486 of 495)	100% (93 of 93)	99%
4	Cases closed resulting in eviction**	4% (5 of 115)	2% (9 of 495)	0% (0 of 93)	1%
5	Customer satisfaction with high profile cases (victims of cases closed during the quarter who were very satisfied or fairly satisfied)	83% (5 of 6)	96% (26 of 27)	73% (8 of 11)	80%

^{*}The benchmarking figures presented in this table cover 2013/14 but do not use our peer group. The data is sourced from 43 Housemark members who provided this data as part of a specialist ASB benchmarking exercise.

4.4.1 Reports of ASB incidents by type

Category	Q2 2013/14	Year end 2013/14	Q2 2014/15
Personal (eg verbal abuse,	12%	9%	20.5%
harassment, intimidation)	(131)	(354)	(222)
Nuisance (eg noise, pets and animal	22%	18%	19.5%
nuisance)	(228)	(698)	(211)
of which drugs/substance misuse	94	242	98
Environmental (eg bulk waste and	66%	73%	60%
graffiti)	(696)	(2,878)	(648)
Total	100%	100%	100%
Total	(1,055)	(3,930)	(1,081)

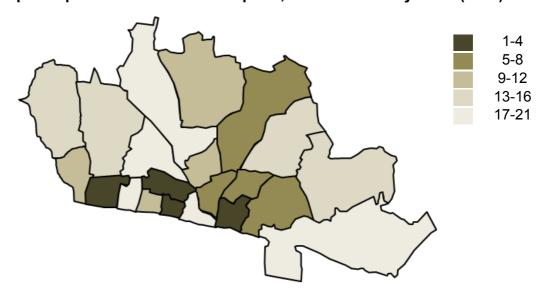
^{**}One ASB eviction took place near the end of the quarter, although the case had not yet been closed.

4.4.2 Reports of ASB incidents by ward

Ward	Q2 2014/15	per 1,000 tenancies	Change since last quarter	No. tenancies*
Brunswick & Adelaide	1	250	1	4
Central Hove	4	70	4	57
East Brighton	244	110	-30	2,219
Goldsmid	43	130	6	330
Hangleton & Knoll	47	39	17	1,198
Hanover & Elm Grove	54	109	14	494
Hollingdean & Stanmer	118	93	20	1,271
Hove Park	0	0	0	9
Moulsecoomb & Bevendean	69	44	31	1,555
North Portslade	28	69	-11	408
Patcham	49	91	25	538
Preston Park	5	79	0	63
Queen's Park	274	161	78	1,706
Regency	0	0	-1	28
Rottingdean Coastal	0	0	0	24
South Portslade	32	86	12	370
St. Peter's & North Laine	49	130	1	378
Westbourne	2	17	-9	116
Wish	48	139	19	346
Withdean	1	23	0	43
Woodingdean	13	28	3	461
*Congret peeds and sheltered tenencies of	1081	93	180	11,618

^{*}General needs and sheltered tenancies as of 31 March 2014

4.4.3 Map of reports of ASB incidents per 1,000 tenancies by ward (rank)



4.5 Tenancy Fraud

The Tenancy Enforcement Team investigated and closed three tenancy fraud cases, although none resulted in an eviction.

4.6 Sheltered Housing

We have worked with residents of sheltered housing to develop a new service offer, and are developing a new performance compact which focuses on improving health and well-being outcomes for residents. We will use both quantitative and qualitative data to demonstrate the impact of the sheltered service.

4.6.1 We have trialled a nationally developed 'outcome star' for measuring an individual's wellbeing. This exercise was carried out in a scheme in Whitehawk and all 23 residents took part. The scores range from 1 (low/negative) to 5 (high/positive) and enables the service to quantify impact and change. We will introduce the outcome star across all of our schemes by end of this financial year.

Outcome	Average score at assessment	Average score after 3 months	Average change outcome
Staying as well as you can	4.1	4.1	No change
Keeping in touch	4.5	4.5	No change
Feeling Positive	4.4	4.3	-0.1
Being treated with dignity	4.8	4.8	No change
Are you able to look after yourself	4.6	4.6	No change
Do you feel safe	4.9	4.9	No change
How are you managing your money	4.6	4.7	+0.1

5. COMMUNITY ENGAGEMENT AND CONSULTATION:

5.1 The performance measures in this report demonstrate whether we are delivering quality services for scrutiny by members, residents and the general public. This report is being taken to Area Panels before going to Housing Committee, and will include feedback from the former.

6. FINANCIAL & OTHER IMPLICATIONS:

Financial Implications:

6.1 Comment to be provided for Housing Committee

Legal Implications:

6.2 Comment to be provided for Housing Committee

Equalities Implications:

6.3 There are no equalities implications arising from this report.

Sustainability Implications:

Where appropriate, sustainability implications are included within the body of the report. The increase in the energy efficiency rating of homes reflects an improvement towards the council's sustainability commitments, among other objectives such as reducing fuel poverty and deprivation.

Crime & Disorder Implications:

6.5 There are no direct crime and disorder implications arising from this report. Cases of anti-social behaviour involving criminal activity are worked on in partnership with the Police and other appropriate agencies.

Risk and Opportunity Management Implications:

6.6 There are no direct risk and opportunity implications arising from this report.

Public Health Implications:

6.7 There are no direct public health implications arising from this report.

Corporate or Citywide Implications:

Page 15 of 20

6.8 There are no direct corporate or city wide implications arising from this report. However, two performance indicators featuring in this report (the percentage of homes that are decent and the energy efficiency rating of homes) are among those used to measure success against the Corporate Plan Priority of Tackling Inequality.

SUPPORTING DOCUMENTATION

Appendices:

- 1. Appendix 1. Outline of under occupation arrears and related information
- 2. Appendix 2. Long term empty properties

Background Documents:

1. None

Appendix 1. Outline of council under occupation arrears and related information

Item	Indicator	Baseline March 2013*	End Jul 14	End Aug 14	End Sep 14
1	Number of under occupying households affected by the charge	949	731	742	734
2	Percentage of under occupying households in arrears (numbers)	29% (277)	47% (347)	54% (398)	54% (396)
3	Average arrears per under occupying household	£122	£108	£125	£118
4	Total arrears of under occupying households	£84k	£152k	£168k	£161k
5	Percentage increase in arrears of under occupying households since 1 April 2013 (amount of arrears)	0% (£84k)	29% (£108k)	48% (£125k)	41% (£118k)
6	Percentage increase in arrears of all current tenant arrears since 1 April 2013 (amount of arrears)	0% (£639k)	51% (£963k)	51% (£1m)	49% (£949k)
7	Under occupier arrears as a percentage of all arrears	13%	11%	12%	12%
8	Cumulative number of under occupying households moved via mutual exchange since baseline	0	47	49	51
9	Cumulative number of under occupying households moved via a transfer since baseline	0	85	89	90

^{*}Baseline = before the under occupation charge was introduced in April 2013.

N.B. The arrears figures include both rents and service charges.

Appendix 2. Long term empty properties

Of the 48 general needs and sheltered properties that have, as of 17 October 2014, been empty for 6 weeks or more:

- 21 are ready to let (10 of which are sheltered dwellings)
- 11 are undergoing major repairs/refurbishment
- 8 to be leased to Seaside Homes
- 6 small sheltered flats being converted into larger dwellings
- 1 exploring option to convert property into flats
- 1 with a new tenancy commencing 20/10/14

Of the 6 temporary accommodation properties that have been empty for 6 weeks or more:

- 4 prefab bungalows to be redeveloped, as agreed at Housing Committee in November 2013.
- 2 adjacent studio flats for which discussions are underway with Pre-Planning team to merge into one flat.

General needs and sheltered long term empty properties (6 weeks or more)				
Calendar days empty as at 17/10/14	Ward	Status		
111	Central Hove	Ready to let		
2,099	Central Hove	Ready to let following major refurbishment to merge two small studio dwellings into one flat.		
48	East Brighton	With Mears for major repairs		
55	East Brighton	Ready to let following major repairs		
69	East Brighton	To be leased to Seaside Homes - batch TBC		
76	East Brighton	To be leased to Seaside Homes - batch TBC		
90	East Brighton	Ready to let - sheltered studio flat		
111	East Brighton	To be leased to Seaside Homes - batch TBC		
146	East Brighton	To be leased to Seaside Homes - batch TBC		
272	East Brighton	Ready to let - sheltered studio flat		
398	East Brighton	To be leased to Seaside Homes - batch TBC		
635	East Brighton	With Mears undergoing extensive major works, along with adjoining property, prior to letting		
76	Goldsmid	Ready to let following major repairs		
118	Goldsmid	Ready to let following major repairs		

Page 18 of 20

General needs and sheltered long term empty properties (6 weeks or more)					
Calendar days empty as at 17/10/14	Ward	Status			
1,164	Goldsmid	Ready to let following major refurbishment to merge two small studio dwellings into one flat.			
244	Hangleton and Knoll	With BHCC for refurbishment			
251	Hangleton and Knoll	With BHCC for refurbishment			
293	Hangleton and Knoll	With BHCC for extension and refurbishment			
48	Hanover and Elm Grove	With Mears for major repairs			
132	Hanover and Elm Grove	Ready to let - sheltered studio flat			
146	Hanover and Elm Grove	With Mears for major repairs			
48	Hollingdean and Stanmer	To be leased to Seaside Homes - batch TBC			
55	Hollingdean and Stanmer	Ready to let - sheltered studio flat			
279	Hollingdean and Stanmer	Ready to let - sheltered studio flat			
510	Hollingdean and Stanmer	Ready to let - sheltered studio flat			
55	Moulsecoomb and Bevendean	Ready to let			
76	Moulsecoomb and Bevendean	Let - new tenancy commencing 20/10/14			
188	Moulsecoomb and Bevendean	Ready to let - sheltered studio flat			
377	Moulsecoomb and Bevendean	Ready to let - sheltered studio flat			
426	Moulsecoomb and Bevendean	With BHCC for extension and refurbishment			
90	North Portslade	Ready to let following major repairs			
265	North Portslade	With BHCC for refurbishment			
111	Patcham	Ready to let			
139	Patcham	Ready to let - sheltered one bed flat			
48	Queen's Park	To be leased to Seaside Homes - batch TBC			
125	Queen's Park	To be leased to Seaside Homes - batch TBC			
153	Queen's Park	Ready to let following major repairs			
244	Queen's Park	With BHCC for refurbishment			

Page 19 of 20

General nee	General needs and sheltered long term empty properties (6 weeks or more)				
Calendar days empty as at 17/10/14	Ward	Status			
167	South Portslade	Ready to let - sheltered studio flat			
279	South Portslade	With BHCC exploring option to convert property into flats, detailed discussions with planning underway.			
97	St. Peter's and North Laine	Ready to let			
69	Wish	Small sheltered flat due for conversion into larger dwelling along with adjacent flats			
125	Wish	As above - same block			
132	Wish	As above - same block			
195	Wish	As above - same block			
244	Wish	As above - same block			
265	Wish	As above - same block			
321	Woodingdean	With Mears for major repairs			
Total of 48 dwellings					

Temporary accommodation long term empty properties (6 weeks or more)					
Calendar days empty as at 17/10/14	Ward	Status			
1,164	Westbourne (2 properties containing 2 flats)	Discussions are underway with Pre-Planning team to merge two studio dwellings, which are adjacent, into one flat.			
Withdean 1,165 (4 prefab bungalows and surrounding land) To be redeveloped, as agreed at Housing Committee in November 2013.					
Total of 6 dwellings					

Area Panels: December 2014 Briefing Paper: STAR Survey 2014

Background:

This survey is called STAR (Survey of Tenants and Residents) and is undertaken by landlords on a voluntary basis to allow them to benchmark tenant satisfaction with other housing providers. Housing last carried out a STAR survey of resident satisfaction in 2011.

The survey was undertaken in June this year, using a postal methodology with a randomly selected sample of tenants as recommended by Housemark. The survey achieved a response rate of 24% - 724 respondents.

Key findings:

Comparison of 2008, 2011 and 2014 figures with benchmarking data					
	% satisfied (2008)	% satisfied (2011)	% satisfied (2014)	Benchmark figure	Ranking in 2014
Satisfied overall with the service from housing	72%	83%	78%	82%	6 of 9
The overall quality of your home	79%	81%	80%	82%	6 of 9
Your neighbourhood as a place to live	80%	83%	84%	80%	2 of 8
Satisfaction with the last completed repair	77%	81%	76%	80%	No ranking data
That your rent provides value for money	84%	86%	84%	79%	2 of 8
Listen to views and acts upon them	60%	62%	64%	56%	2 of 6

Next steps:

The results will be published in the winter edition of homing in and on the council website.

Contact: James Pemberton

Performance & Improvement Officer

E-mail: james.pemberton@brighton-hove.gov.uk

Telephone: 01273 290562

Area Panels

Agenda Item

Brighton & Hove City Council

Subject: STAR tenant satisfaction survey 2014

Date of Meeting: 1,3, 4, 8 December 2014

Report of: Executive Director of Environment, Development

and Housing

Contact Officer: Name: Ododo Dafé Tel: 293201

Email: ododo.dafe@brighton-hove.gov.uk

Ward(s) affected: All

1. SUMMARY AND POLICY CONTEXT:

1.1 This report provides feedback from a satisfaction survey of a sample of council tenants carried out in June 2014.

1.2 The survey results provide an up-to-date and statistically significant indication of customer satisfaction on a range of council housing services.

2. RECOMMENDATIONS:

2.1 That the Area Panels note and comment on the contents of this report.

3. RELEVANT BACKGROUND INFORMATION/CHRONOLOGY OF KEY EVENTS:

- 3.1 Housemark, a national housing organisation, has consulted widely with social housing providers to produce a set of questions that organisations prefer and that enable comparison, but with the freedom for each organisation to add local questions as they wish. This survey is called STAR (Survey of Tenants and Residents) and is undertaken by landlords on a voluntary basis. Housing last carried out a STAR survey of resident satisfaction in 2011.
- 3.2 Housemark's recommended standard questions were adopted, along with some of our own, and we will be in a position to compare ourselves against other housing providers as many of them undertake this survey and upload their results onto Housemark.

- 3.3 The survey was undertaken in June this year, using a postal methodology with a randomly selected sample of tenants as recommended by Housemark. The survey achieved a response rate of 24% 724 respondents. This compares with 42% 1,251 completed questionnaires in 2011. However, this lower response rate reflects a decision not to undertake a second postal mailing to those tenants who had not replied. Tenants on the selected list with emails were contacted a second time. By avoiding a second postal mailing we reduced costs from £9,473 in 2011 to £6,121 in 2014. It also had considerable sustainability implications saving greatly on paper and print.
- 3.4 The results have been analysed by APR, a research company. The table below shows the results of key indicators in this survey compared with the STAR survey in 2011 and 2008, and the comparison benchmarking figure.

Comparison of 2008, 2011 and 2014 figures with benchmarking data						
	% satisfied (2008)	% satisfied (2011)	% satisfied (2014)	Benchmark figure	Ranking in 2014	
Satisfied overall with the service from housing	72%	83%	78%	82%	6 of 9	
The overall quality of your home	79%	81%	80%	82%	6 of 9	
Your neighbourhood as a place to live	80%	83%	84%	80%	2 of 8	
Satisfaction with the last completed repair	77%	81%	76%	80%	No ranking data	
That your rent provides value for money	84%	86%	84%	79%	2 of 8	
Listen to views and acts upon them	60%	62%	64%	56%	2 of 6	

3.4.1 This benchmarking data is a comparison with eight other stock retained authorities in urban areas who subscribe to Housemark and who have completed a STAR survey in the past two years. In some categories not all authorities provide data so the ranking numbers vary. Unfortunately this group does not provide repairs ranking data.

3.5.1 Overall satisfaction

- 3.5.1 Overall the tenant satisfaction survey results in 2014 are broadly similar to those attained in the 2011 survey, with most questions varying by only one or two percentage points.
- 3.5.2 Some of the positive drivers for satisfaction arising from the survey results include how Housing listens to and acts on resident's views, and our standards of customer service and enquiry handling.
- 3.5.3 However the fall in the overall satisfaction figure from 83% to 78% is disappointing. There seems to a clear link between the decline in overall satisfaction and the decline with the last completed repair (discussed further in paragraph 3.7 of this report). Another factor that contributed was a fall in the satisfaction with grounds maintenance (down from 74% to 69%). We need to understand the reasons for this dissatisfaction particularly in the west of the city (51%) so focus groups will be arranged with residents and discussions will be held with our grounds maintenance provider, City Parks.
- 3.5.4 Younger people also expressed less satisfaction with services. Over the last three years a number of projects have tried to engage younger tenants however, the results have largely been disappointing and only a few younger engaging with Housing. Currently, we are considering pre-tenancy workshops to engage younger people with Housing before their tenancy begins, and we continue to use preferred ways of communicating with younger residents such as email (63% of 16-34 year olds preferred this as a communication channel). We will also expand our use of Facebook as 17% would use this form of social media.
- 3.5.5 It is however pleasing to report that sheltered housing tenants indicated high levels of satisfaction with sheltered housing services 90% including around two thirds (63%) who were very satisfied.

3.6 Home and Neighbourhood

3.6.1 This result for satisfaction with the quality of their home remains at a similar level to 2011 (80% compared to 81% in 2011). Once again older tenants were significantly more satisfied than their younger peers with 89% of over 65's satisfied, compared to 65% of those aged under 35.

- 3.6.2 The ability to move or swap house remains low at 42% (38% in 2011), although a number of responses were of an ambivalent nature with 36% selecting the 'neither' option. One way we have tried to address this is to ensuring the mutual exchange process is centrally managed by one team, and our performance data demonstrates applications are being well managed with 92% of decisions being made within 42 days. We have also improved our service offer to tenants wishing to move by mutual exchange to provide some practical and financial support to remove barriers tenants may experience in carrying out a mutual exchange. Building on the success of a mutual exchange event held in 2013 a series of community based mutual exchange events in partnership was housing associations are planned over the next year with the first one due to take place in December.
- 3.6.3 Satisfaction with the local neighbourhood as a place to live remains high 84% compared with 80% for benchmarked authorities. There was a slight fall in satisfaction with the way we dealt with ASB (down from 64% from 62%) with satisfaction lower in the central area. The introduction of the ASB, Crime and Policing Act 2014 in October provides further potential powers for us to tackle ASB. The theme of November's City Assembly is Safer Communities which provides a further platform to discuss resident experiences of our service.
- 3.6.4 We have also reviewed the way we carry out estate inspections, and during this year we will be introducing a new way for residents to engage in rating their satisfaction through the introduction of a 'scores on the door' scheme.
- 3.6.5 Another area for closer scrutiny is that satisfaction with the cleaning of internal areas remains static at 73%, however our performance data indicates that the cleaning quality inspection pass rate is 98%. The Estates Service Team carry out a random sample of satisfaction surveys which will assist us with tracking this on a regular basis. This disparity between satisfaction and quality will be discussed with the Neighbourhoods Service Improvement Group to identify how improvements can be made.

3.7 Repairs and Maintenance

3.7.1 Satisfaction with the last completed repair (76%, down from 81% in 2011) is a major factor in reduced satisfaction with Housing. However these findings are in conflict with our performance report data where surveys of individual tenants in Quarter 1of 2014/15, showed that of the 477 residents telephoned, 93% state they were satisfied with their repair.

- 3.7.2 However for the STAR survey, this issue of the timeliness of our repairs response was a negative driver of satisfaction. Again we have an anomaly with our performance data which shows that for both emergency repairs and routine repairs the performance was above 99%, against a target of 99% and 98.5% respectively. This may be because the performance data is for our responsive repairs service whereas the STAR survey does not differentiate between this and our planned and major works programme which naturally does involve longer lead times for these works due to planning, leasehold consultations and the delivery of a planned programme.
- 3.7.3 Better communication of programmes is therefore a key area for the service to focus on to ensure that residents are better informed around the timing of major and planned works for their area. At the same time the service has made significant changes to better deal with roofing and scaffolding delays that have been experienced this year. These include bringing more local roofing specialists into the partnership, expanding the scaffolding contractors used and using a mobile platform vehicle in order to speed up the safe completion of inaccessible repairs and reduce the need and disruption of scaffold.
- 3.7.4 Working alongside tenant representatives, Mears and officers will continue to consider and take action on all aspects of the repairs service where further improvements can be made.

3.8 Value for money

3.8.1 These figures remain favourable compared with other authorities with 84% of respondents satisfied that their rent levels represented good value, including nearly a half (47%) who were very satisfied. It is also encouraging to find 71% were satisfied with service charge in terms of value for money. The slight fall in satisfaction from 73% may be linked to the new services charges that were introduced at the beginning of this financial year and impacted most upon residents in high-rise properties.

3.9 Customer Service

3.9.1 It is pleasing to see that four out of five (81%) respondents said the standard of customer service they receive is good. This included 40% who said that it was very good. 19% of people who contact the Housing Customer Service Team made a positive comment when provided the opportunity to offer free text.

3.9.2 The majority of respondents also found it easy to access services (84%), including over a third (36%) who said it was very easy, and residents in the Central area were more satisfied than those in other areas. A small proportion of respondents said they had some difficulty accessing services with around one in ten (9%) saying this was the case for them. When asked how this could be improved, the most commonly cited issue was the time it took to get through on the telephone. The team will continue to review resources at peak times to assist with call handling. The Housing Customer Service Team also undertakes customer satisfaction surveys every six months and performance data will be included in the performance report twice a year.

3.10 Resident Involvement

- 3.10.1 The proportion of tenants who say we listen to their views and act on them is increasing 64% compared with 62% in 2011 and 60% in 2008 and above the benchmark for similar authorities at 56%. It is worth noting that while we can be pleased with this finding from the survey, it also represents a significant area where future improvements can be found. This is not least because the main driver that reportedly negatively impacted the results was the lower levels of satisfaction amongst lesbian, gay, bisexual and transgender residents. The Resident Involvement Team will be carrying out some work to look into this further and ascertain whether lesbian, gay, bisexual and transgender residents might be interested in forming a consultative group. If there is little appetite for an ongoing group, there may be some gains in achieving understanding from carrying out a focus group with some residents from this community group.
- 3.10.2 The result for satisfaction with opportunities to get involved has remained static (63%). The Business and Value for Money Service Improvement Group identified that it wishes to review levels of involvement to see whether or not the changes identified through the 'Everyone Counts' report has increased participation. This piece of work will be included in the group's work programme for the year ahead.

3.11 Information and communication

3.11.1 Three quarters of tenants (76%) said Housing is good at keeping them informed about things that may affect them. Nine out of ten respondents say they have read the 'Homing in' magazine (90%), more than half of whom said they 'always' read it (57%). The number of under 35s stating that they read Homing In was considerably lower than the over 65s at 17% and 70% respectively, and it will be important in future to consider how it can be made more appealing and relevant to younger tenants, while maintaining the aspects that are of interest to older residents.

3.11.2 There was mixed feedback in the area of internet communication and access to services, with some residents feeding back that they wanted access to traditionally based services, yet with others wanting more access to online services. On a survey question relating to the possible development of a Housing App it is interesting to note that 26% of respondents would be interested in using such a service, with interest highest amongst the under 35's (63%).

4. COMMUNITY ENGAGEMENT AND CONSULTATION

- 4.1 The report feeds back on consultation with a representative sample of tenants, and is valuable in providing information about satisfaction levels on a range of housing services, communication preferences, involvement, and tenant profile data against which comparisons can be made. The work also provides a platform for further engagement of residents in service improvement.
- 4.2 The report was presented to Housing Committee on 12 November prior to going to Area Panels on 1 to 5 December, in order to avoid delaying publication of the survey findings in the winter edition of Homing In in December. This route for the report was also desirable in order to meet the Scrutiny Panel's request for access to the STAR survey results to inform its current scrutiny review of aspects of the repairs service
- 4.3 The contents are for noting and comment and no decision is required.

 Any significant feedback from Area Panels will be reported to the
 Housing Committee in January 2015 under Chairs Communications, or
 as a separate information paper for Housing Committee members.
- 4.4 The findings have been subject to discussions with service managers and our repairs partner, Mears and these discussions will continue. Future actions to address increased resident satisfaction with Housing services will feature in service business plans and in annual and midterm performance reviews with managers and staff.
- 4.5 A full copy of the report will be made available on the council's website.

5. FINANCIAL & OTHER IMPLICATIONS:

Financial Implications:

5.1 As mentioned in the report the cost of this survey was £6,121. These costs have been met from the current HRA revenue budget 2014/15.

Finance Officer Consulted: Monica Brooks Date: 30th October 2014

Legal Implications:

5.2 This is for note and comment only and so does not have any legal consequences arising. Should it lead to any actions, then this would be the subject of further legal advice at a later time.

Lawyer Consulted: Simon Court Date: 30th October 2014

Equalities Implications:

- 5.3 Equalities implications have been considered within the report. Most groups within equalities strands are well represented within the survey respondent group. There are variations to levels of satisfaction that we now need to consider how to address.
- 5.3.1 As in previous surveys those aged 45 and over were over represented compared to younger residents. Similarly one bedroom properties were over represented compared to family homes, as were high rise properties. The fact that tenants with disabilities were over represented is likely to be due to the age profile. The sample was representative by gender, there was a good response rate amongst Black and Asian tenants, as well as gay men. Whilst some other characteristics such as hindu, mixed ethnic background or lesbian were under represented these were small groups in the sample and therefore prone to greater variability.

Sustainability Implications:

The avoidance of a second mailing greatly reduced paper and print used in producing the report compared with previous years. We also worked with a local charity Paper Mates to assist with the mail out. This provided a joint working opportunity and helped the sustainability of its service.

Crime & Disorder Implications:

5.5 There was a slight fall in satisfaction with the way we dealt with ASB (down from 64% from 62%) with satisfaction lower in the central area. The introduction of the ASB, Crime and Policing Act 2014 in October provides further potential powers for us to tackle ASB. The theme of November's City Assembly is Safer Communities which provides a further platform to discuss resident experiences of our service.

Risk and Opportunity Management Implications:

5.6 There are no risk and opportunity management implications arising from this report.

Public Health Implications:

5.7 There are no public health implications arising from this report.

<u>Corporate / Citywide Implications:</u>

5.8 There are no corporate or citywide implications arising from this report.

SUPPORTING DOCUMENTATION

Appendices: None

Background Documents None

Area Panels: December 2014 Briefing Paper: Discretionary Decorating and Gardening Schemes (Housing)

Background

Brighton & Hove City Council offers the following discretionary schemes to tenants of pension age and those with a disability to help them maintain their properties.

Decorating:

- Vouchers to purchase decorating materials
- The decorating carried out by Mears
- Applications are restricted to one room per year per household and the same room cannot be decorated again for another 10 years

Gardening

- · Grass cutting and hedge trimming carried out by Mears
- Applicants accepted to the gardening scheme receive four cuts a year, two of which include hedge trims

Currently, in order to be eligible for either scheme, the applicant must be pension age or in receipt of Disability Living Allowance (DLA)/Personal Independence Payments (PIP) or Attendance Allowance (AA).

Why we are reviewing these schemes

The schemes have not been fully reviewed since their introduction over 30 years ago and recent government changes to Disability Living Allowance, pension age and the introduction of the Welfare Reform Act 2012 have prompted a review to make sure that resources are used fairly and provide value for money.

Current issues with the existing schemes

- There is no formal assessment of the property to establish the condition of the garden or property and whether it is reasonable to fund gardening or decorating
- There is no determination of financial need or ability

Feedback so far

Telephone consultation around the current scheme has been carried out with over 100 tenants including those that applied but were turned down. Their comments included:

- Application forms should be less complicated to fill in
- The allowance was only enough to decorate half a room
- Better communication so that access can be arranged and gardens can be made ready
- Trees need cutting back but aren't included in work
- Once you register and are accepted you shouldn't have to apply again every vear
- The able bodied adult in the house may not be capable of doing decorating, it's unfair that we are not able to get the decorating done because of this

- Applied but the scheme was already full even though it had only been open a couple of months
- Current criteria doesn't allow for temporary changes in a tenants circumstances i.e. able bodied relative staying with a tenant on a temporary basis
- Would like you to assess the need for help before accepting or refusing
- The schemes should be promoted more widely so all eligible tenants have an equal opportunity to apply
- The application should be easy to understand and complete
- Tenants who are not disabled but are over 75 years may not be able to the do
 the decorating themselves or have any friends or family that could do it for
 them. Therefore, they wouldn't be able to get their properties decorated unless
 they are on Housing Benefit.

Recommendations for changing the schemes

- Change the eligibility criteria for both the decorating and gardening schemes to age 75+ and in receipt of Housing Benefit (HB), or any age and on DLA/PIP/AA and in receipt of HB
- Restrict successful decorating applications to every other year
- That the decorating vouchers are removed and replaced with a decorating pack containing all materials needed to decorate one room

Why these recommendations have been brought to Area Panels

To seek the Area Panel representatives comments prior to the report being presented to Housing Committee in January.

Next steps

All feedback will be considered and summarised in the report being presented to Housing Committee on 14 January 2015.

If agreed the changes to the scheme will be implemented at the beginning of the 2015/16 financial year and widely publicised including on the council's website, in Homing In and by other means to ensure the information is accessible to tenants e.g. through tenant association newsletters.

Contact: Jane White

Performance & Improvement Officer

E-mail: jane.white@brighton-hove.gov.uk

Telephone: 01273 294598

AREA PANELS

Agenda Item

Brighton & Hove City Council

Subject: Discretionary Decorating and Gardening Schemes

Date of Meeting: 1, 3, 4, 8 December 2014

Report of: Executive Director, Environment, Development &

Housing

Contact Officer: Name: Jane White Tel: 01273 29-4598

Email: Jane.white@brighton-hove.gov.uk

Wards(s) affected: All

FOR GENERAL RELEASE

1. PURPOSE OF REPORT AND POLICY CONTEXT:

1.1 This report provides the findings of the recent review of the Discretionary Decorating and Gardening Scheme and sets out the recommended changes for consideration.

2. RECOMMENDATIONS:

- 2.1 That the Area Panels comment on the following recommendations:
- 2.2 That the criteria, for those applying to both the discretionary schemes, be changed to age 75+ **and** in receipt of HB, **or** on DLA/PIP or AA **and** in receipt of HB.
- 2.3 That the decorating vouchers are removed and replaced with decorating packs.
- 2.4 That, for the discretionary decorating scheme, successful applicants are restricted to one award every other year.

3. CONTEXT/ BACKGROUND INFORMATION:

- 3.1 The discretionary gardening and discretionary decorating schemes are provided to help older tenants or those with a disability to maintain their properties. The current eligibility criterion is based around tenants being of pension age or in receipt of DLA. This criterion gives no determination of financial need or ability to pay. There is also no formal assessment of the property to establish the condition or whether it is reasonable to fund decoration. Each year the schemes are oversubscribed with waiting lists for both schemes.
- 3.2 The review has been carried out to look at how the needs of tenants can best be met and ensure that resources are used fairly and provide value for money.

- 3.3 Research has been carried out around the provision that other Registered Social Landlords (RSLs) provide and how our scheme compares. Given the discretionary nature of the scheme a number of RSLs have opted to no longer provide this service and instead invest the funding in maintaining their existing stock. Of the RSLs that do still offer a discretionary service the age criteria is generally higher than that of Brighton & Hove City Council (BHCC), most only being open to tenants aged 70 and above although still open to disabled tenants. Some RSLs only operate a gardening scheme and not a decorating scheme.
- 3.4 It should be noted that this scheme is discretionary and that tenants have garden and decorating standards that they are expected to maintain. The tenancy agreement states the following:

"If you have a garden, patio or balcony you must keep it tidy. You must not allow any garden plants, trees or shrubs to grow onto or over neighbouring land. You are responsible for minor repairs and you should decorate all internal parts of your home as often as is necessary to keep them in good decorative order".

4. ANALYSIS & CONSIDERATION OF ANY ALTERNATIVE OPTIONS

4.1

Option 1	Anticipated benefits	Identified risks
Remove all discretionary decorating and gardening schemes	Savings from the scheme could be reinvested into services for tenants and to make improvements to the housing stock Greater responsibility on the tenants for maintaining properties and could result in tenants deciding to move if the garden is no longer manageable, ensuring residents are housed in properties that meet their needs.	Disabled and older tenants may struggle to maintain their gardens without assistance. This could lead to overgrown gardens causing environmental hazard and nuisance to neighbours resulting in an increase in complaints and tenancy breaches. Less affluent communities deteriorate as gardens become unkempt and neighbours who may previously have kept their properties in a good state of repair lose enthusiasm for maintaining their own gardens. With no opportunity for tenants to access funding to improve their
		properties those already in poor decorative order

[may be pealested fruther
		may be neglected further. This may have a negative
		impact on a tenant's
		health and wellbeing.
Option 2	Anticipated benefits	Identified risks
Replace the decorating	Changing to decorating	Tenants would have
vouchers with decorating	packs removes the risk	slightly less choice in the
packs and continue with	of fraudulent use of	materials they can
the current criteria	vouchers	purchase i.e. wallpaper is
		not included
Keep the decorating and	Decorating packs	
gardening works	provide better value for	The scheme may not be
schemes as they are,	money containing all	targeted at tenants who
continuing with the	materials required to	are most in need as there
current criteria	decorate a room	is no assessment of the
	No tea all'ea factarante	property/financial need
	No travelling for tenants- the supplier can deliver	Tenants will be restricted
	packs directly to tenants	to one supplier in order
	the next day	for value for money
	the next day	benefits to be achieved
		from having packs that
		include everything
		needed to decorate a
		room
Option 3	Anticipated benefits	Identified risks
-		
The criteria, for those	Changing the criteria	Decreased customer
applying to both the	ensures that the	satisfaction - especially
applying to both the discretionary decorating	ensures that the schemes are targeted at	satisfaction - especially from those that were
applying to both the discretionary decorating and gardening schemes,	ensures that the schemes are targeted at tenants who are most in	satisfaction - especially from those that were previously eligible and no
applying to both the discretionary decorating and gardening schemes, be changed to those	ensures that the schemes are targeted at	satisfaction - especially from those that were previously eligible and no longer are, based on
applying to both the discretionary decorating and gardening schemes, be changed to those aged 75+ and in receipt	ensures that the schemes are targeted at tenants who are most in need	satisfaction - especially from those that were previously eligible and no
applying to both the discretionary decorating and gardening schemes, be changed to those aged 75+ and in receipt of HB or those on	ensures that the schemes are targeted at tenants who are most in need Being able to improve	satisfaction - especially from those that were previously eligible and no longer are, based on 2013/14 figures: -
applying to both the discretionary decorating and gardening schemes, be changed to those aged 75+ and in receipt of HB or those on DLA/PIP or AA and in	ensures that the schemes are targeted at tenants who are most in need Being able to improve the inside of a property	satisfaction - especially from those that were previously eligible and no longer are, based on 2013/14 figures: -
applying to both the discretionary decorating and gardening schemes, be changed to those aged 75+ and in receipt of HB or those on	ensures that the schemes are targeted at tenants who are most in need Being able to improve the inside of a property can have a positive	satisfaction - especially from those that were previously eligible and no longer are, based on 2013/14 figures: - Of the 372 applications accepted 23% or 86
applying to both the discretionary decorating and gardening schemes, be changed to those aged 75+ and in receipt of HB or those on DLA/PIP or AA and in	ensures that the schemes are targeted at tenants who are most in need Being able to improve the inside of a property	satisfaction - especially from those that were previously eligible and no longer are, based on 2013/14 figures: -
applying to both the discretionary decorating and gardening schemes, be changed to those aged 75+ and in receipt of HB or those on DLA/PIP or AA and in receipt of HB	ensures that the schemes are targeted at tenants who are most in need Being able to improve the inside of a property can have a positive impact on the health and	satisfaction - especially from those that were previously eligible and no longer are, based on 2013/14 figures: - Of the 372 applications accepted 23% or 86 tenants would no longer
applying to both the discretionary decorating and gardening schemes, be changed to those aged 75+ and in receipt of HB or those on DLA/PIP or AA and in receipt of HB	ensures that the schemes are targeted at tenants who are most in need Being able to improve the inside of a property can have a positive impact on the health and wellbeing of a tenant Decorating packs	satisfaction - especially from those that were previously eligible and no longer are, based on 2013/14 figures: - Of the 372 applications accepted 23% or 86 tenants would no longer be eligible for gardening works
applying to both the discretionary decorating and gardening schemes, be changed to those aged 75+ and in receipt of HB or those on DLA/PIP or AA and in receipt of HB Replace the decorating vouchers with decorating packs	ensures that the schemes are targeted at tenants who are most in need Being able to improve the inside of a property can have a positive impact on the health and wellbeing of a tenant Decorating packs provide better value for	satisfaction - especially from those that were previously eligible and no longer are, based on 2013/14 figures: - Of the 372 applications accepted 23% or 86 tenants would no longer be eligible for gardening works Of the 235 applications
applying to both the discretionary decorating and gardening schemes, be changed to those aged 75+ and in receipt of HB or those on DLA/PIP or AA and in receipt of HB Replace the decorating vouchers with decorating packs Successful applications	ensures that the schemes are targeted at tenants who are most in need Being able to improve the inside of a property can have a positive impact on the health and wellbeing of a tenant Decorating packs provide better value for money containing all	satisfaction - especially from those that were previously eligible and no longer are, based on 2013/14 figures: - Of the 372 applications accepted 23% or 86 tenants would no longer be eligible for gardening works Of the 235 applications accepted 31% or 72
applying to both the discretionary decorating and gardening schemes, be changed to those aged 75+ and in receipt of HB or those on DLA/PIP or AA and in receipt of HB Replace the decorating vouchers with decorating packs Successful applications to either the decorating	ensures that the schemes are targeted at tenants who are most in need Being able to improve the inside of a property can have a positive impact on the health and wellbeing of a tenant Decorating packs provide better value for money containing all materials required to	satisfaction - especially from those that were previously eligible and no longer are, based on 2013/14 figures: - Of the 372 applications accepted 23% or 86 tenants would no longer be eligible for gardening works Of the 235 applications accepted 31% or 72 tenants would no longer
applying to both the discretionary decorating and gardening schemes, be changed to those aged 75+ and in receipt of HB or those on DLA/PIP or AA and in receipt of HB Replace the decorating vouchers with decorating packs Successful applications to either the decorating works or decorating	ensures that the schemes are targeted at tenants who are most in need Being able to improve the inside of a property can have a positive impact on the health and wellbeing of a tenant Decorating packs provide better value for money containing all	satisfaction - especially from those that were previously eligible and no longer are, based on 2013/14 figures: - Of the 372 applications accepted 23% or 86 tenants would no longer be eligible for gardening works Of the 235 applications accepted 31% or 72 tenants would no longer be eligible for decorating
applying to both the discretionary decorating and gardening schemes, be changed to those aged 75+ and in receipt of HB or those on DLA/PIP or AA and in receipt of HB Replace the decorating vouchers with decorating packs Successful applications to either the decorating works or decorating packs are restricted to	ensures that the schemes are targeted at tenants who are most in need Being able to improve the inside of a property can have a positive impact on the health and wellbeing of a tenant Decorating packs provide better value for money containing all materials required to decorate a room	satisfaction - especially from those that were previously eligible and no longer are, based on 2013/14 figures: - Of the 372 applications accepted 23% or 86 tenants would no longer be eligible for gardening works Of the 235 applications accepted 31% or 72 tenants would no longer
applying to both the discretionary decorating and gardening schemes, be changed to those aged 75+ and in receipt of HB or those on DLA/PIP or AA and in receipt of HB Replace the decorating vouchers with decorating packs Successful applications to either the decorating works or decorating packs are restricted to one award every other	ensures that the schemes are targeted at tenants who are most in need Being able to improve the inside of a property can have a positive impact on the health and wellbeing of a tenant Decorating packs provide better value for money containing all materials required to decorate a room Changing to decorating	satisfaction - especially from those that were previously eligible and no longer are, based on 2013/14 figures: - Of the 372 applications accepted 23% or 86 tenants would no longer be eligible for gardening works Of the 235 applications accepted 31% or 72 tenants would no longer be eligible for decorating works
applying to both the discretionary decorating and gardening schemes, be changed to those aged 75+ and in receipt of HB or those on DLA/PIP or AA and in receipt of HB Replace the decorating vouchers with decorating packs Successful applications to either the decorating works or decorating packs are restricted to	ensures that the schemes are targeted at tenants who are most in need Being able to improve the inside of a property can have a positive impact on the health and wellbeing of a tenant Decorating packs provide better value for money containing all materials required to decorate a room Changing to decorating packs removes risk of	satisfaction - especially from those that were previously eligible and no longer are, based on 2013/14 figures: - Of the 372 applications accepted 23% or 86 tenants would no longer be eligible for gardening works Of the 235 applications accepted 31% or 72 tenants would no longer be eligible for decorating works Of the 152 applications
applying to both the discretionary decorating and gardening schemes, be changed to those aged 75+ and in receipt of HB or those on DLA/PIP or AA and in receipt of HB Replace the decorating vouchers with decorating packs Successful applications to either the decorating works or decorating packs are restricted to one award every other	ensures that the schemes are targeted at tenants who are most in need Being able to improve the inside of a property can have a positive impact on the health and wellbeing of a tenant Decorating packs provide better value for money containing all materials required to decorate a room Changing to decorating packs removes risk of fraudulent use of	satisfaction - especially from those that were previously eligible and no longer are, based on 2013/14 figures: - Of the 372 applications accepted 23% or 86 tenants would no longer be eligible for gardening works Of the 235 applications accepted 31% or 72 tenants would no longer be eligible for decorating works Of the 152 applications accepted 5% or 8 tenants
applying to both the discretionary decorating and gardening schemes, be changed to those aged 75+ and in receipt of HB or those on DLA/PIP or AA and in receipt of HB Replace the decorating vouchers with decorating packs Successful applications to either the decorating works or decorating packs are restricted to one award every other	ensures that the schemes are targeted at tenants who are most in need Being able to improve the inside of a property can have a positive impact on the health and wellbeing of a tenant Decorating packs provide better value for money containing all materials required to decorate a room Changing to decorating packs removes risk of	satisfaction - especially from those that were previously eligible and no longer are, based on 2013/14 figures: - Of the 372 applications accepted 23% or 86 tenants would no longer be eligible for gardening works Of the 235 applications accepted 31% or 72 tenants would no longer be eligible for decorating works Of the 152 applications

No travelling for tenants However, alternative - the supplier can deliver sources of support could packs directly to tenants be investigated for these the next day residents i.e. Age UK Help at Home service or Restricting successful the Royal Voluntary decorating applications Service Good Neighbour to every other year will Scheme enable more households to access the scheme Tenants would have slightly less choice in the materials they can purchase i.e. wallpaper is not included Tenants will be restricted to one supplier in order for value for money benefits to be achieved from having packs that include everything needed to decorate a room

Having considered all the information and research gathered the recommendation would be to adopt option three, as per the reasons in the benefits table.

4.2 The discretionary scheme budget for the current financial year is £288,390. The proposed change in criteria for the scheme would reduce the number of tenants eligible to apply but would also enable those tenants in greatest need of assistance to access this scheme. For the financial year 2015/16 it is therefore proposed to reduce the budget by £38,390 to £250,000. The table gives details of how this reduction would be applied to each of the schemes and the number of properties that would potentially be affected. Savings from the schemes will be reinvested in services to tenants and in making improvements to the housing stock.

	Current budget			Proposed budget 2015/16			
	Amount	Number of properties	Average spend per property	Amount	Number of properties	Reduction in properties from 2014/15	
Decorating works	£154,060	235	£656	£122,672	187	48	
Gardening works	£128,830	372	£346	£122,138	353	19	
Decorating vouchers	£5,500	152	£36	£5,190	144	8	
Total	£288,390	759	=	£250,000	684	75	

5. COMMUNITY ENGAGEMENT & CONSULTATION

5.1 Consultation has been carried out with over 100 tenants including those that applied for the decorating schemes but were turned down. The feedback from these tenants has been used to understand how tenants feel about the current schemes and to find out what changes they would like to see. A sample of the comments we received are presented below:

Comment	Proposal
Application forms are too complicated	The application forms will be simplified and completed online; tenants without internet access will be able to speak directly to a Housing Service Advisor who will fill in the application for them.
The decorating voucher wasn't enough to do a whole room	Replace the vouchers with decorating packs. These packs will contain all materials needed to decorate the specified room.
Applied but the scheme was already full even though it had only been open a couple of months	Changing the criteria and targeting those most in need will reduce the number of applications.
Would like you to assess the need for help before accepting or refusing	The change in criteria will ensure that help is provided to those most in need.
Better communication so that access can be arranged and gardens can be made ready	The website will have a link to the garden schedules that customers can access for up to date information on the routes and dates. The Housing Customer Service Team can also provide this information directly to those residents without internet access.

- 5.2 The following feedback was received from discussions with the Home Service Improvement Group:
 - The schemes should be promoted more widely so that all eligible tenants have equal opportunity to apply
 - The application should be easy to understand and complete
 - Tenants who are not over 75 years may not be able to do the decorating themselves or have any friends or family that could do it for them.
 Therefore, they wouldn't be able to get their properties decorated unless they are on housing benefit, would exceptions be made in certain cases?

6. CONCLUSION

The recommendations in this report will support the aim of offering discretionary decorating and gardening schemes that provide best value for money and meet the needs of vulnerable tenants in maintaining their homes and gardens and enhancing their quality of life.

7. FINANCIAL & OTHER IMPLICATIONS:

7.1 Financial Implications:

The HRA budget for 2014/15 for these discretionary schemes is £288,390. The proposals in this report would reduce the budget for these schemes for 2015/16 by £38,390 to £250,000. The changes to the eligibility criteria will reduce the number of tenants eligible to apply and will ensure that more is spent on those with the most need. This saving will be reinvested in services and improvements to tenants and will be included as part of the 2015/16 budget report to Housing Committee on 14 January 2014.

Finance Officer Consulted: Monica Brooks Date: 12 November 2014

7.2 <u>Legal Implications:</u>

Although there is no legal obligation on the council to provide discretionary decorating and gardening schemes, it has sufficient power under the Housing Act 1985 to provide them. Where changes to current services are proposed, proper consultation with those affected or likely to be affected is necessary. The consultation to date has been appropriate.

Lawyer Consulted: Liz Woodley Date: 11 November 2014

7.3 Equalities Implications:

An Equality Impact Assessment (EIA) has been carried out alongside this review to consider the impact each option might have on different groups.

7.4 Sustainability Implications:

The most sustainable method for future applications to this scheme is considered to be online. The internal decoration of properties and maintenance of the gardens is the responsibility of tenants. However, the provision of discretionary schemes to assist tenants who might otherwise find this maintenance difficult or too expensive is important to the future upkeep of our properties.

7.5 Crime & Disorder Implications:

There are no crime and disorder implications.

7.6 Risk and Opportunity Management Implications:

The main risk identified with these proposals is that tenants between the

age of 65 and 75 who are currently eligible would no longer be. However, these proposals provide the opportunity to ensure that the schemes are aimed at those who are most in need.

7.7 <u>Public Health Implications:</u>

Overgrown gardens can have a significant impact on a local environment. A decent environment means a better quality of life for local people, gives people pride in their area and encourages new people to move there. This report considers both tenant quality of life and the impact on the wider neighbourhood.

Corporate / Citywide Implications:

7.8 There are no corporate or citywide implications arising from this report.

Area Panels: 1 – 5 December 2014 Briefing paper: Citywide Parking Enforcement

Background and context

The Car Parks & Garages (CP&G) Team currently manages 56 of the 80 or so parking sites on Housing land. This means the managed sites have paid parking bays at a weekly charge, which are protected by enforcement.

The team has identified sites that would benefit from enforcement due to parking areas being abused by non residents. The abuse generates numerous complaints that have been difficult to resolve, sometimes prevents residents parking in their preferred parking areas close to their homes, and takes up considerable officer time.

Historically when we have received complaints from residents about parking issues on Housing land we have consulted all residents in that location, and introduced enforcement when the consultation result has requested this. Where residents have been reluctant to give up their free parking and have not opted to introduce enforcement, parking problems and neighbourhood disputes continue.

CP&G charges are increased annually based on inflation, and the city is broken down into three different charging areas with different charges for four customer groups, giving a total of 12 different charges that apply across the city. The table on the following page gives an indication of the variation in charges.

Recommendation

1. This paper recommends that the parking areas that have enforcement are increased to include all Housing land, with some exceptions. This will protect residents preferred parking and provide consistent arrangements in Housing areas.

In adopting a citywide approach, areas that fall within and on the boundaries of the corporate parking zones, as well as areas where residents are struggling to park due to non-residents parking in the area will be the first to be prioritised for enforcement. As the controlled parking areas expand throughout the city, any council housing parking sites that border on these new controlled parking areas will have parking enforcement introduced.

2. The paper also recommends introducing parking enforcement to the 99 Housing garage sites.

This will address a further problem that residents report of cars parking inappropriately in theses areas, blocking access to garages. It will also encourage more people to rent

garages that are currently vacant. The cost of improved signage, as requested by residents, will be met from the Housing Revenue Account, but will be more effective with enforcement taking place at these sites.

Identifying sites

Housing continually considers areas of Housing land where there is e the potential for developing new homes. Where this is not possible, the suitability for creating additional parking to meet tenants' needs is also considered.

The table below identifies areas where there is no enforcement and that would immediately benefit from its introduction. As well as addressing the issues that arise from lack of enforcement, it will generate income to the Housing Revenue Account. The table also shows the weekly charges, and minimum and maximum potential income.

Site	Spaces	Blue badge - tenant & leasehold rate	Blue badge – private rate	Tenant & leasehold rate	Private rate	Min. weekly income	Max. weekly income
Lavender House	5	£1.99	£9.26	£9.00	£18	£9.95	£90
Newstead	5	£1.99	£9.26	£9.00	£18	£9.95	£90
Philip Court	15	£1.52	£6.54	£5.84	£11.70	£22.80	£175.70
Highcroft Lodge	10	£1.99	£9.26	£9.00	£18	£19.90	£180
Site off Southover Street	13	£1.99	£9.26	£9.00	£18	£25.87	£234
Ingram Crescent	230	£1.23	£1.67	£2.24	£4.51	£282.90	£1037.30
Manor Gardens	15	£1.23	£1.67	£2.24	£4.51	£18.45	£67.65
Ansty Close	15	£1.23	£1.67	£2.24	£4.51	£18.45	£67.65
Henfield Close	15	£1.23	£1.67	£2.24	£4.51	£18.45	£67.65
Playden Close	15	£1.23	£1.67	£2.24	£4.51	£18.45	£67.65
Flimwell Close	15	£1.23	£1.67	£2.24	£4.51	£18.45	£67.65

AGENDA ITEM 29

Byworth Close	7	£1.23	£1.67	£2.24	£4.51	£8.61	£31.57
------------------	---	-------	-------	-------	-------	-------	--------

Next steps

All feedback will be considered and summarised for the report being presented to Housing Committee on 14 January 2015.

Once decided upon, the outcome will be and in feedback to Area Panels and published on the Housing pages of the Council's website.

Contact: Lucie Royall, Housing Customer Service Team Leader

Email: Lucie.Royall@brighton-hove.gov.uk

Telephone: 01273 296672

Area Panels: 1 – 5 December 2014 Briefing paper: Sheltered Housing Stock Review

Background

BHCC owns and manages 850 sheltered flats, studios and bungalows within 23 sheltered schemes.

The brief for the sheltered housing stock review was to examine the challenges of the physical environment and make property-based recommendations to ensure our sheltered schemes are fit for purpose.

Report Recommendations (in brief)

That area panels comment on the following recommendations, so the comments can be included in the report to housing committee:

- Agree the converting up to 235 studios into one bedroom flats, wherever possible, subject to the required budget approvals, at the same time meeting the Lifetime Homes standard as far as possible. This proposal will be included in the HRA Capital Investment programme 2015-2018 proposals.
- 2. Agree the principle of de-commissioning (closing) of a small number of sheltered schemes which cannot be made fit for purpose, re-designating them for alternative clients groups, or agreeing to redevelop the sites (subject to 2.3).
- 3. Note that business case reports will be brought to Housing Committee on a case by case basis, where recommendations will be made on specific schemes which should be de-commissioned. Each report will include tenant consultation plans, the sensitive rehousing of tenants and the delegation to the Head of Housing to stop lettings at the scheme in question and at nearby schemes (to allow rehousing).
- 4. Note the creation, from 2015/16, of a 10 year cyclical programme for upgrading internal communal and external decoration.
- 5. Note the creation of a budget to address access issues in communal areas (e.g. ramps and stair lifts).

Process

This Item will go to the Housing Committee on 14 January 2015 for approval of the recommendations.

Resident Involvement

The Senior Housing Action Group considered the findings on 12 November 2014. Sheltered housing tenants will be consulted on the redesign of the studio flats and in the implementation of other recommendations.

Contact: Simon Pickles, Housing Stock Review Manager

Email: simon.pickles@brighton-hove.gov.uk

Telephone: 01273 292083

COMMITTEE	Agenda Item
	Brighton & Hove City Council

Subject: Sheltered housing stock review

Date of Meeting: Area Panels - December 2014

Report of: Geoff Raw – Executive Director, Environment,

Development and Housing

Contact Officer: Name: Simon Pickles - Housing

Stock Review Manager Tel: 29-2083

Email: simon.pickles@brighton-hove.gov.uk

Ward(s) affected: All

FOR GENERAL RELEASE

1. PURPOSE OF REPORT AND POLICY CONTEXT

The brief for the sheltered housing stock review was to examine the challenges of the physical environment and make property-based recommendations to ensure our sheltered housing remains fit for purpose into the future and continues to support the City housing strategy.

2. RECOMMENDATIONS:

That area panels comment on the following recommendations, so the comments can be included in the report to housing committee:

- 2.1 Agrees the converting up to 235 studios into one bedroom flats, wherever possible, subject to the required budget approvals, at the same time meeting the Lifetime Homes standard as far as possible. This proposal will be included in the HRA Capital Investment programme 2015-2018 proposals.
- 2.2 Agrees the principle of de-commissioning (closing) of a small number of sheltered schemes which cannot be made fit for purpose, re-designating them for alternative clients groups, or agreeing to redevelop the sites (subject to 2.3).
- 2.3 Notes that business case reports will be brought to Housing Committee on a case by case basis, where recommendations will be made on specific schemes which should be de-commissioned. Each report will include tenant consultation plans, the sensitive rehousing of tenants and the delegation to the Head of Housing to stop lettings at the scheme in question and at nearby schemes (to allow rehousing).
- 2.5 Notes the creation, from 2015/16, of a 10 year cyclical programme for upgrading internal communal and external decoration.
- 2.6 Notes the creation of a budget to address access issues in communal areas (e.g. ramps and stair lifts).

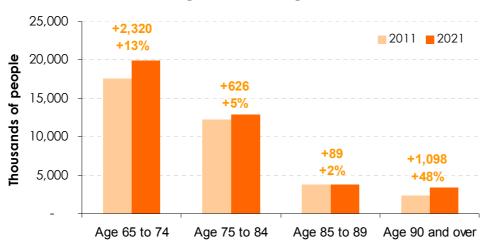
3. CONTEXT

- 3.1 Brighton & Hove City Council owns and manages 850 sheltered flats, studios and bungalows within 23 schemes. In asset terms this is a significant portfolio, providing an annual rental income of £3.2M (excluding service charges).
- 3.2 Sheltered housing plays a crucial role in promoting independent living and preventing or delaying the need for higher dependency services such as extra care and residential care. The service currently houses mainly older people with the support of a scheme manager and alarm service. The service has recently reviewed its aims, which closer aligns the service to the aims and objectives of Adult Social Care and Public Health strategies.
- 3.3 In terms of ongoing demand for sheltered housing we know from Home-move that on 16th September 2014 there were 795 households on the housing register assessed as requiring sheltered housing.
- 3.4 The council's supply of affordable sheltered housing is supplemented by the sheltered housing managed by registered providers (housing associations) in the City. There are fourteen other registered providers of sheltered housing in the city, providing a total of 908 sheltered flats.
- 3.5 There have been major demographic changes within the sheltered housing client group (longer, fitter lives, and higher numbers of frail elderly people with complex needs). At the time of the 2011 Census there were 35,692 people aged 65 and over living in the city representing 13% of the total population. 20,038 (56%) were female and 15,654 (44%) were male, with the ratio of women to men increasing with age. There is a fairly even split between males and females aged 65 to 74 but as people grow older the ratio changes, with 69% of people aged 85 years and over being female. These ratios are expected to change over the next 10 years as male life expectancy is increasing faster than that of females. In 2021, the ratio of males to females is likely to be 38% females and 62% males

Brighton & Hove					
	Age 65 to 74	Age 75 to 84	Age 85 & over	Total	
All Persons	17,460 (49%)	12,248 (34%)	5,984 (17%)	35,692 (100%)	
Males	8,537 (55%)	5,243 (33%)	1,874 (12%)	15,654 (100%)	
Females	8,923 (45%)	7,005 (35%)	4,110 (20%)	20,038 (100%)	

The Office of National Statistics projects that there will be a 12% increase in the number of people aged 65 or above between 2011 and 2021. Within this, there is a projected 48% increase of people aged 90 and above, with an additional 1,098 people taking the number to 3,382.

Brighton & Hove **Age Profile Change**



ONS 2011-based Subnational Population Projections

- 3.6 The sheltered housing service has responded by drawing up a new service offer. It is now time to modernise our sheltered housing assets to ensure their fitness for the future.
- 3.7 The accommodation that makes up our sheltered housing portfolio is varied. At one end of the spectrum we have three 'flagship schemes' where in the late 1980s careful attention was paid to providing a good range of communal facilities, thereby 'future proofing' these schemes. At the other end, in the 1960s and 70's the council built a significant number of sheltered studio flats with shared facilities, which are now proving unpopular and hard to let. Refurbishment has already taken place to ensure all studios have their own bathrooms and will be completed in 2014/15 This leaves over 200 studios with their own bathrooms, but where the bed is in the lounge. The conversion of these studios to one bedroom flats is a major recommendation within this report.
- 3.8 However, a small number of schemes cannot be made fit for purpose cost effectively. Proposals on such schemes will be brought to future committee meetings.
- 3.9 The internal communal areas on some of the council's sheltered schemes, despite being clean and safe, can have a tired and clinical feel. Moving forward, tenants are making good use of the Estate Development Budget system to brighten up the communal interiors and make them more homely. However, this is no substitute for a scheduled programme to upgrade decor and furnishings. Such a programme is another key recommendation of this report.

4. BACKGROUND INFORMATION: MAIN FINDINGS OF THE SHELTERED HOUSING STOCK REVIEW

4.1 The need to address schemes which have studio flats

- 4.1.1 The council still has around 350 sheltered studios flats, where the bed is in the lounge. The presence of studios is a key factor where a scheme has become hard to let. The evidence is that women expect a separate bedroom, whereas men will accept studios more readily.
- 4.1.2 However by allocating properties in sheltered schemes to a different client group (i.e. single vulnerable adults with complex needs) rather than to those for whom they were originally intended, we have in some instances changed the nature of the communities and inadvertently generated negative outcomes. Negative outcomes include safeguarding risks and increasing isolation, which both have a detrimental impact on the quality of life of residents and is also costly to manage. The recent Chartered Institute of Housing service review clearly identifies this problem in a number of sheltered housing schemes. Converting studios to one bedroom flats is likely to make them more appropriate and attractive to older people who need sheltered housing.
- 4.1.3 In conclusion, studios are no longer an acceptable form of sheltered accommodation and do not fulfil the objectives of a number of key council strategies, nor the 'HAPPI' all party government task force standards. HAPPI stands for Housing our Ageing Population: Plan for Implementation (see Appendix 1 for summary of the review's self-assessment). It is therefore recommended to convert 235 studios into one bedroom flats and at the same time meet the *Lifetime Homes standards where possible. The total capital requirement will be in the order of £5.9M over three financial years (see financial implications for more detail). In some instances this may result in a reduction of the number of units, which will be quantified on a case by case basis.
 - * Lifetime Homes standards are a set of features that make housing more functional and 'future proofed'. There are 16 key requirements and specific features. These include:
 - Level or gently sloping approach to property
 - Wide doorways to allow wheelchair access
 - Living rooms at entrance level
 - Entrance level toilet
 - Low level window sills and electric sockets.

4.2 Schemes which cannot be made fit for purpose

4.2.1 There are a small number of schemes where it is not feasible or viable to make them fit for purpose. Reasons for this include: structural or serious repair problems, the absence of a lift, fundamental accessibility issues resulting from

- the original design. People know they cannot stay at these schemes as they become frailer.
- 4.2.2 In these situations the council can consider 'de-commissioning' and designating the scheme as general needs or for fitter older people only, or consider redeveloping the schemes.
- 4.2.3 If Housing Committee agrees, in future, business case reports will be brought to committee on a case by case basis, where recommendations will be made on specific schemes which should be de-commissioned, including the sensitive rehousing of tenants and the delegation to the Head of Housing to stop lettings at the scheme in question and at named nearby schemes (to allow rehousing).

4.3 Develop additional sheltered housing flats on existing schemes

4.3.1 There may be opportunities in the future to create additional flats on a scheme, at the same time as improving communal areas. This would compensate for the loss of units caused by any de-commissioning of sheltered schemes which are no longer fit for purpose.

4.4. Flagship sheltered schemes

- 4.4.1 From the mid-1980s the council delivered high quality and well- appointed sheltered housing schemes. The range of communal facilities, including library, cafe area, hairdressing salon, is impressive. The good provision of communal facilities combined with the absence of studio flats, means they have been 'future proofed' and can be justifiably labelled as 'flagship' schemes.
- 4.4.2 They are: Elwyn Jones Court, Lindfield Court and Sloane Court
- 4.4.3 The following schemes have the potential to be flagships schemes, subject to investment that is dealt with earlier in the report:
 - Elizabeth Court (studio conversions)
 - Muriel House (studio conversions)
- 4.4.4 Where such flagship schemes are used as 'community hubs' (e.g. social or fitness activities), there will be a need for 'progressive security', whereby access to the non-communal areas of the scheme is restricted.

4.5 Accessibility of communal areas

4.5.1 There are some required improvements to communal areas such as ramps and stair lifts, which are relatively minor but which will improve tenants' quality of life. A dedicated budget would address this issue.

5. ANALYSIS & CONSIDERATION OF ANY ALTERNATIVE OPTIONS

5.1 To develop a newbuild scheme instead of converting the studios would cost in the range of £120-£150,000 per flat, purely for the construction works (excluding fees and land). Conversion of existing schemes, where this is possible, will cost approximately £25,000 per flat.

6. COMMUNITY ENGAGEMENT & CONSULTATION

- 6.1 Tenants have been consulted on the converting of studios into one bedroom flats at Sanders House, by holding 'open house' viewings of a showflat.
- 6.2 Sheltered housing tenants will be fully consulted on the redesign of the studio flats, on the possible decommissioning of schemes (once specific schemes have been approved by Housing Committee) and on the implementation of other recommendations of the review.
- 6.3 In previous conversions (creating individual shower rooms) tenants have been able to 'opt out' and not have the works done. It is recommended that this is allowed only in exceptional circumstances and on a case-by-case discretionary basis, such as a serious illness.
- 6.4 In relation to cyclical renewal of communal furnishings, further discussions with residents at each scheme will take place to establish the residents' changing aspirations.
- 6.5 This report has been discussed with the Area Panels and the Sheltered Housing Action Group (November and December 2014).

7. CONCLUSIONS

- 7.1 Studio accommodation is not a model of best practice for sheltered accommodation in the 21st century, and the council should develop a programme of conversion to one bedroom flats. However, this will not always be feasible or viable.
- 7.2 The review recommends systems are put in place to ensure improvements to communal decorating and furnishing are cyclical, not one offs.

8. FINANCIAL & OTHER IMPLICATIONS:

8.1 Financial Implications:

- 8.1.1 It is estimated that the cost of converting the 235 flats will be £25,000 per flat, giving a total cost of £5.875 million.
- 8.1.2 The funding of the 3 year programme for sheltered housing studio conversions will need to be included in the HRA Capital Investment Programme 2015-2018 budget and funding proposals, which will be presented to Housing Committee for approval, prior to seeking Policy & Resources Committee approval in February 2015.
- 8.1.3 Home loss payments will not be required as part of the studio conversions.
- 8.1.4 The proposed budget to improve the accessibility of communal areas will be set at £25,000 per annum.

Finance Officer Consulted: Susie Allen, Principal Accountant Date: 8/08/2014

8.2 Legal Implications:

8.2.1 The Housing Committee has wide power to manage property within the HRA. This includes the power to demolish. Recommendations 2.1. and 2.2 are therefore within the Committee's powers.

Lawyer Consulted: Joanne Dougnaglo/ Liz Woodley Date: 08/08/14

8.2 Equalities Implications:

8.2.1 Improvements to the accessibility of the buildings will be achieved through the proposed small works and conversion works.

8.3 **Sustainability Implications:**

8.3.1 The thermal and environmental performance of the converted flats will only marginally be improved, because internal wall insulation would reduce the size of the accommodation.

SUPPORTING DOCUMENTATION

Appendix 1: Self-assessment against 'HAPPI' standards (HAPPI = Housing our Ageing Population: Plan for Implementation)

Appendix 2: Draft sheltered lettable standard.

Appendix 1: Self-assessment against 'HAPPI' standards

Suggestions to APPG Inquiry for refinements to HAPPI criteria	BHCC position with respect to our current sheltered stock
Provide accessibility to wheelchair standards i.e., in excess of Lifetime Home Standards with lift access to all apartments	Non-compliant: not all our schemes have lifts, and where they do some do not reach all parts of the building where there are flats. Even in our best schemes, doors in flats have to be widened through adaptations to cater for larger wheelchairs. All our new housing will be built to Lifetime Homes standards and 10 per cent of new housing will be designed to be wheelchair accessible or easily adaptable. In future, studio conversions we will seek to implement Lifetime Homes standards wherever possible.
Offer a mix of space standards that exceed 'minimum' requirements and that are dictated by meeting the accessibility requirements (two bed flats at least 70m sq. and one bed flats at least 58m sq.)	Non-compliant: we have over 200 studio flats that need to be converted to good sized one bedroom flats.
Concentrate on typologies that are suited to older people i.e. apartments or single-storey dwellings (or dwellings which provide self-contained accommodation on one level)	Compliant. New single storey accommodation does not represent good value given the land scarcity in the city.
Notwithstanding proposed housing benefit reform, provide predominantly two bed apartments because of the greater flexibility that they offer	Not in agreement. Our rehousing team has confirmed that 2 bedroom sheltered flats are hard to let. So, the recommendation for new flats should be predominantly larger (2 person) one bedroom flats.
Incorporate communal facilities to promote social interaction. This could be limited to a single, multi-functional space with ancillary accommodation	Compliant. BHCC has good range of communal rooms on its sheltered estates, some of which may need to be reconfigured to meet the needs of the mew client groups of single 'younger elderly' men.
Provide for high levels of energy efficiency to minimise energy costs and reduce fuel poverty	Compliant. BHCC has an active sustainability programme (communal boilers/ insulation/ solar panels); One

Appendix 1: Self-assessment against 'HAPPI' standards

	Plant principles.
Allow for good security arrangements	Work in progress. Evidence of good liaison with crime prevention officers.
Be located in an area which constitute a Lifetime Neighbourhood in terms of accessibility to transport, retail and other amenities and facilities that older people need	In the main compliant, accepting that much of Brighton's topography presents hills and inclines. Good access to bus routes.
Be 'age-eligible' accommodation, with a minimum age requirement that will require a lower level of parking provision	Compliant, but the Housing Needs and Rehousing teams will be flexible in exceptional cases or where flats are hard to let.
Offer a housing tenure and management regime that will ensure that some resident control is retained	Compliant. We offer the most secure social housing tenancy available and tenants are supported by an active RI structure.
Provide the ability to incorporate 'care aware' smart technology to help with future personal care and support	We are auditing our community alarm equipment in the schemes to ensure they are compatible with the latest telecare and telehealthcare add-ons (personalised equipment), taking forward the emerging technological changes that will support independence, security and wellbeing in retirement housing schemes.

Subject: Modernising the EDB

Date of Meeting: EDB Panel September 2014

Area Panels December 2014

Report of: Benjamin Ben O'kagbue

Head of Property & Investment

Contact Officer: Name: Janine Healey Tel: 29-3314

Email: Janine.healey@brighton-hove.gov.uk

Ward(s) affected: All

FOR GENERAL RELEASE

1. PURPOSE OF REPORT AND POLICY CONTEXT

- 1.1 The purpose of this report is to consult with Area Panels about proposals to improve the delivery of Estate Development Budget (EDB) projects and to inform Area Panels of changes to EDB processes.
- 1.2 The recommendations within this report have the support of the EDB Panel.

2. RECOMMENDATIONS:

- 2.1 In order for an EDB bid to be approved, the responsibility for any ongoing maintenance requirements must be specified and agreed.
- 2.2 The main bids for the fencing programme can include up to 25% of the bid value to be unallocated to any address.
- 2.3 EDB Panel to monitor receipts for any cheque request payment to TRAs.
- 2.4 Community Payback (CP) to have an Area based budget available for materials, contributed to by each Area Panel.
- 2.5 Set up four Area based tool stores for Community Payback and EDB funded items.
- 2.6 The spend cap on quick bids to be increased from £500 to £750.

3. UPDATES TO PROCESS & PROCEDURE

The following updates to process and procedures are taking place across the current and next financial years.

3.1 During 2015-16 the resident involvement Service Improvement Groups look to develop a citywide fencing scheme.

- 3.2 During 2015-16 the resident involvement Service Improvement Groups look to broaden and increase the involvement of residents in proposing EDB project bids and voting on the projects to be pursued within their area.
- 3.3 Mears' approved suppliers to have funds placed on store accounts for TRAs and CP to select & collect.
- 3.4 Where appropriate, leaseholder recharging to commence in April 2015 for projects completed during 2014-15.
- 3.5 Area based budget calculations for 2015 onwards will include leaseholder dwellings as well as tenant dwellings.

4. CONTEXT/ BACKGROUND INFORMATION

4.1 Financial Framework

From Autumn 2014 the geographical boundary of the four Area Panel areas will be changing. In light of this, the EDB Panel have agreed to a "clean slate" approach to the budgets and unallocated funds for the four areas, as follows:

- 4.1.1 Funds which remain unused *and* uncommitted at the end of this 2014-15 financial year will be returned to the over-arching EDB fund for reallocation to new bids in the new areas for financial year 2015-16.
- 4.1.2 EDB Panel to sense check the outstanding quick bids to assess whether or not the bids are still feasible and able to be delivered. Those which are not, will be cancelled and the funds returned to the over-arching EDB fund for re-allocation to new bids in the new areas for financial year 2015-16. This means that live bids will remain even if the Tenant Association has changed area.
- 4.1.3 At the end of successive financial years (April 2016 onwards) funds which remain uncommitted and unspent will be carried forward within the relevant Area's budget for the following financial year's new bids.
- 4.1.4 All live bids will remain with the TRA until delivered (the majority of which will be completed by March 2015).

4.2 Scope of Work

- 4.2.1 Discussion was had around whether it was appropriate for EDB funds to be used for cyclical maintenance such as decorating shared areas. It was agreed that EDB had always been available to bring forward the capital programme where it was a priority for residents.
- 4.2.2 There is currently a review of BHCCs Sheltered Housing stock and one of the recommendations in the draft report (due to Area Panels in December 2014) is to introduce a new ten year cyclical programme of decorating to sheltered housing communal areas. If this programme is agreed, any EDB bids already approved for this type of work will be reviewed by the EDB Panel in conjunction with the new programme.

4.3 Service Delivery Model

- 4.3.1 The benefit of having area based bids and stores for CP materials, would allow the EDB Panel to easily approve work for CP to deliver, combined with a quicker method for Mears to provide access to materials via supplier store accounts. CP would then be able to collect the materials at their own convenience and commence work on site without the need to meet a resident. This aims to address historical issues surrounding the ownership, usage and secure storage of items funded via EDB.
- 4.3.2 TRAs will still be able to have their own stores with their own tools and materials.
- 4.3.3 TRAs will still be able to place main bids for specific projects in their area for CP to deliver.

4.4 Resident Involvement

4.4.1 The EDB Panel will commit to requesting an article in every edition of Homing In to raise the profile of EDB across the city, by having a feature on a recently completed bid or upcoming bid.

5. ANALYSIS & CONSIDERATION OF ANY ALTERNATIVE OPTIONS

5.1 <u>Financial Framework</u>

The discussions around finances and budget allowed for the following areas to be discussed and agreed:

- 5.1.1 There was the suggestion and agreement that a common-sense approach be taken with quick bids with a value of just over £500 e.g. £510. This then developed into the suggestion of increasing the cap of quick bids to £750
- 5.1.2 There was the alternative suggestion of introducing a second round of main bids, however this was dropped due to the difficultly of timing of the Area Panels and the amount of work involved in setting up an additional round of four meetings.
- 5.1.3 It was also suggested that each Area Panel could bid for any amount of quick bid funding. At present the bid is usually £15k, it was agreed that a suggested increase of this cap to £25k in order for more quick bids to be funded.
- 5.1.4 It was agreed that in some circumstances it may be necessary to issue a cheque to a TRA, although this would be in exceptional circumstances only. Where a cheque is requested and issued, then a breakdown of items or description of the specific item must be provided to the EDB Panel.

5.2 Service Delivery Model

- 5.2.1 Discussions were also had around ongoing ownership of tools, materials and items purchased under EDB. It was agreed that if it was felt necessary to be able to identify items funded by EDB then the use of an "asset tag" would be suitable.
- 5.2.2 Having sought advice from HRA Finance around ownership of items, it was suggested that the items are "gifted" to CP or the TRA along with responsibility for ongoing service and maintenance. When the items are no longer functional, they can be replaced where needed by a new EDB bid or if recommendation 2.4 is agreed, with a pot of generic funding for CP tools and materials.

5.3 Resident Involvement

5.3.1 A group of officers met the council's Communities Manager to talk about best practise within the city, when it comes to involving more residents in the EDB process, particularly around ideas for bids and voting on the bids to be carried out. It was agreed that this would be looked at in the future, led by the Resident Involvement Team.

6 COMMUNITY ENGAGEMENT & CONSULTATION

- 6.1 The EDB Panel have been fully involved with this review, identifying the issues within the EDB processes and working through potential solutions. The panel contributed to the content of this final report and support all the recommendations within it.
- Other interested parties have also been consulted with, including Mears EDB Project Manager, Community Payback Project Coordinator and the Resident Involvement Team.

7. CONCLUSION

The recommendations within this report will support the aim of modernising the EDB and ensuring that projects are delivered in a timely manner whilst ensuring value for money and high quality.

Area Panels: 1 – 5 December 2014 Briefing paper: Update on Estates Development Budget Programme

Background and context

The Mears Estates Development Budget (EDB) Project Team have been asked by some residents and representatives on the EDB Panel to provide an update on the programme to the Area Panels. The information provided in the report was suggested by the EDB Panel and the report was written on 17 November 2014.

22 of the jobs below are EDB quick bids that were agreed at the October EDB Panel. The number of jobs increases with each EDB Panel, while the Programme Team are getting through the backlog of work. Keith Dadswell is attending the Area Panels.

EDB 2014 - 2015		
Statistics as of 17/11/14	jobs	%
2009-10	1	0.22%
2010-11	6	1.34%
2011-12	10	2.23%
2012-13	44	9.80%
2013-14	114	25.39%
2014-15	274	61.02%
Number of jobs old and new plus any quick bids to date Completed	449 272	100% 60.58%
Outstanding work	177	outstanding
In progress	42	23.73%
Remaining	135	76.27%

Contact: EDB Projects Team

Email: mears.edb.brighton@mearsgroup.co.uk Telephone: 01273 574356 or 07595 887621

67

68

Area	Bid ref	Ten Ass	Description of Works	Mears Update Update	Anticipated Start date
				Details passed to Jamie Mmith 12/08/14	
Central	14-15/C8	Wiltshire House RA	CCTV Upgrade Wiltshire House	/ poss section 20	TBC
				WORKS AGREED TO BE STARTED IN	
Central	14-15/C22	Wiltshire House RA	Bike Racks	NON	NOV
			Continuation of the door replacement programme at Kipling and Lockwood		
			flats		
North	12-13/NE152	Woodingdean TRA	Allow £3,800 per door	Awaiting price	MARCH
North	13-14/NE134	Woodingdean TRA	Funds for fencing and handrails	In progress	OCT
North	13-14/NE135	Woodingdean TRA	Funds to target areas for clear ups and bulk refuse collection	Awaiting info	TBC
North	14-15N15	Woodingdean TRA	Budget for fencing / plus additional for handrails		OCT / DEC
West QB	12-13/W101_08 Woods House	Woods House	Entrance carpet in main entrance / email sent to Buxtons 30/01/14	Is this required KD to speak to TA	FEB
West QB	14-15/W101_32 Woods House	Woods House	New tv and 16' ariel lead		JAN

Items from the Tenant Only meeting held on 14/10/14

1. Scaffolding

There is a general problem with scaffolding being left up for considerable lengths of time after work has been completed. This is for the convenience of the contractors who don't have to pay for storage but it is extremely inconvenient for residents.

The following specific examples were noted:

- Scaffolding up since 29 July on Portland Road/ central arches into Benson Court, Ingram Crescent.

Scaffolding up since 18 August at Wish Court, Ingram Crescent.

Scaffolding up since the end of July at Godwin Road.

It was agreed to ask the council to instruct contractors not to leave scaffolding up longer than needed and to ensure this requirement is enforced.

Response by Delia Hills, Mears Resident Liaison Manager T: 01273574354

There has been unprecedented demand for scaffolding this year and we are endeavouring to work with our suppliers to improve turnaround times. We have brought in additional resource to help clear some of the backlog and have also imposed a target clearance time of two weeks and changed our payment structure which imposes penalties for late clearance.

Benson Court and Wish Court are not related to slow clearance of scaffold as the works have not been completed yet, shown below. We need more information on the Godwin Road scaffold as the only scaffold on the scaffold register for Godwin Road is one to be erected.

• Benson Court - job ref: 9326254

Our roofing contractor has advised that works are complete and we are currently awaiting their Notice of Completion. Once this is received and we have post inspected the works, we will arrange for the scaffold removal within 2 weeks.

Wish Court - job ref: 0351550

An adaptation to the scaffold was required in order to reach an area of brick work to undertake the works, and this was completed on 22 October. Works are due to be carried out in 2-3 weeks' time and once post inspected, we will arrange for the scaffold removal within 2 weeks.

2. Estate Development Budget Bids: outstanding work

There was a concern about the length of time it was taking to get Estate Development Budget (EDB) work completed. It is understood that the project Manager is presently going through a process of checking all work to see what has been completed and what is outstanding.

The meeting asked for a report at the Area Panel giving the percentage of outstanding EDB jobs, information on what these are and when they will be completed.

Response by Keith Dadswell, Mears EDB Manager T: 01273574356

At the start of this financial year 2014-15, there were 427 EDB jobs Citywide, both new (this year) and outstanding (previous years from April 2010) and here is the status of all the jobs,

Completed - 224 (53%) have been completed.

In progress - 46 are in progress / had contractors assigned and when these are complete that will mean 270 (63%) will be completed.

Not started – 157 (37%) remain to be started and delivered by 31 March 2015.

The EDB team has compiled a programme of works for residents to view see all deliverable jobs delivered by the end of the financial year and any jobs that are carried forward. EG: Any jobs that cannot be delivered due to mitigating circumstances will be carried into the next financial year.

Please see attached a table showing the non-started works for the West Area, giving anticipated start dates.

3. Estate Development Budget Bids: process

There was also some confusion about the exact process for bidding for work under the EDB and the role of the EDB committee in this.

It was agreed to ask for clarification of the entire EDB process with clearly written, step by step information from the start of the process to the end.

Response by Becky Purnell, Resident Involvement Manager T: 01273293022

Please refer to the Housing Estates Development Budget report that was discussed at the West Area Panel on 31 July. This included the guidance and processes. This was also posted to every Chair and Secretary and Area Panel representative of the associations.

The main EDB bids are decided on by the Area Panels. The under £500 quick bids are decided on by the EDB Panel that has one representative from each of the Area Panels; these representatives also sit on the Home Service Improvement group. The representative for West is Muriel Briault.

WEST AREA 2014-15

As of 22-10-14 - 46 outstanding jobs, to be completed by the 31st March 2015

Bid ref	Ten Assoc.	Description of Works	EDB Comment	Anticipated Start date
13-14/W104	Churchill House	Shrubs	Mears to contact ta and agree works / requirements	MARCH
13-14/W115	Hangelton	Refurbishment of bike lockers at Harmsworth Crescent	Mears to visit site and agree works	FEB
13-14/W125	Kingston Close	Flowering tree/ bush	Mears to contact ta and agree works	MARCH
14-15/W2	Northerlea	New front and back doors	Awaiting costs	JAN
14-15/W6	Wickhurst Rise	Enclose the entrances to blocks 41-63 and 65-83 and fit intercoms	Details passed to BHCC for costing	TBC
14-15/W8	Hangelton	Fencing behind Block 1-18 Harmsworth Crescent	Mears to visit site and agree works	JAN
14-15/W10	Ingram Crescent	Resurfacing the footpath on front of 1-20 Bensons Court Part of EDB rolling plan	Start date 30/10/14	NOV
14-15/W11	Northerlea	Modifications to be made to the front entrance walkway which has a protracted ramp and high walls. Door entry system / block	Mears to visit site and agree works	FEB
14-15/W15	Stanley Court	only has 3 flats	Details passed to BHCC for costing	TBC
14-15/W17	Abinger Court	Internal decs	Mears to confirm start date	DEC
14-15/W18	Hazelholt	Decoration to internal common ways	Passed to Mears External and Internal decs team	JAN
14-15/W19	Ingram Crescent	Continue with out line planning for community hall Carpet in hall ways and	EDB to discuss with BHCC	FEB
14-15/W20	Northerlea	stairs	Awaiting cost	JAN
14-15/W21	Poplar Close	Resurface the rest of the road from the bin	Start date 31/10/14	NOV
14-15/W24	Stanley Court	Non slip vinyl flooring in hall ways and stairs	Awaiting cost	JAN
14-15/W25	Wickhurst Rise	install a natural play area on the green between the first block and the wildflower planting To attach down pipes to	Meeting with TA 23/10/14 to discuss proposal	FEB
14-15/W28	Ingram Crescent	drainage spouts in those flats where balconies are flush with the external walls	Mears to visit site and agree works	NOV
		Resurfacing footpaths in front of 7-27 Stevens court the centre section which was not completed when the rest of stevens Court was resurfaced in the 2010-2011		
14-15/W33 14-15/W35	Ingram Crescent Muriel House	edb To designate and adapt the fire door at the rear of the building on west side as an alternative entrance plus a security light	Start date 29/10/14	NOV JAN
11-12/W101 17	Downland Court	Entrance door matting	Mears to visit site and agree works	FEB
_		entrance carpet in main		
12-13/W101_08	Woods House	entrance 2 picnic tables / 30.Jan 13	Awaiting cost	FEB NOV
12-13/W101_11	Clarke Court	requested more info from TA	Awaiting response from TA	NOV
13-14/W101_03	Kingston Close	Door for bike shed	Mears to visit site and agree works	TBC

		Tree surgery behind 1-18		
13-14/W101_05	Harmsworth Cres	Harmsworth Crescent Awaiting info from BHCC		TBC
13-14/W101_08	Stanley court	3 pieces of metal wall art More info required from TA / Spec		JAN
13-14/W101_09	Muriel House	Water supply changes /	Mears to visit site and agree works	JAN
13-14/W101_11	Downland Court	Prune 2 trees in front of block 35-45 Awaiting info from BHCC		TBC
13-14/W101_14	Ingram Crescent	Plants for new planters		FEB
13-14/W101_16	Downland Court	Prune Trees by 159-169 and 47-57	Awaiting info from BHCC	FEB
14-15/W101_03	Evelyn Court	New curtains in lounge 3-4		NOV
14-15/W101_08	Wickhurst Rise	install security light on block 41-63		NOV
14-15/W101_09	Churchill House	Security lighting to be installed on the building by the gate at the office end of churchill house materials for payback team to paint the railings behind		NOV
14-15/W101 11	Hangelton	blocks 85-94 Harmsworth Crescent	Awaiting info from TA	TBC
14-15/W101_12	Hangelton	Materials for the payback team - front elevation of block 65-74 Harmsworth Crescent needs to be jet washed or repainted Materials for payback team -	Awaiting info from TA	TBC
14-15/W101_15	Hangelton	Painting the outside of the common stairwell of block 85-94 Harmsworth Crescent Materials for payback team -	Awaiting info from TA	TBC
14-15/W101_16	Hangelton	18 Harmsworth Crescent moss clean up	Awaiting info from TA	TBC
14-15/W101_23	Abinger Court	supply voucher for getting the shrubs from stanmer.	Poss cheque request	OCT
14-15/W101_24	Knoll Residents Association	paint ledge and windowsills		NOV
14-15/W101_25	Muriel House	fit spikes to hoppers & downpipes		NOV
14-15/W101_26	Muriel House	get the current tap capped and add a new tap		NOV
14-15/W101_27	Sanders House	Bird netting on 2 balconies		NOV
14-15/W101 29	Philip Court	EDB quick bid north area , approved at EBD board meeting 24/9/14 2 x beech effect book cases Argos Cat ref 610/9531 £44.99		NOV
_		Cleaning of lounge carpet 10		
14-15/W101_30	Philip Court	x 10M		NOV



Annual General Meeting, 7pm Thursday, 4 September 2014 Friendship Club, Essex Place

Present:

S. Bartlett (SB), Carl Boardman (CB), Clare Bononno (CB) Dave Croydon (DC), Ann Ewings (AE), Alan Hale (AH), Linda King (LK), Rita King (RK), John Lanceley (JL), R Magee (RM), Lawrence McAllister (LA) Mike McRory-Wilson (MM-W), John Melson (JM), Margaret Nash (MN), Valarie Paynter (VP), Pauline Pike (PP), Glynis Shipley (GS), Bernie Sullivan (BS), Andy Tuck (Chair) (AT), Jason Williams (JW),

Officers:

Sharon Terry (Resident Involvement Officer), Hannah Barker (Resident Involvement Officer), Rosie Wakley (Mechanical & Electrical Manager) and James Deamer (Lift Consultant).

Apologies: Adebisi Adebayo, Ted Chapman, Antony Gunn, James Hamilton, Ian Rigby, Maria Rigby & Tony Worsfold.

Rita King

1. Welcome and introductions

1.1 AT - welcomed those present and opened the meeting.

2 Minutes from 2013 AGM & Matters Arising.

2.1 Page 2 Action Point 1. VP –the wording of the first action point is incorrect. It reads 'investigate whether the four lifts at Conway Court have CCTV cabling' but, should say' is there room behind the four lifts at Conway Court to take the trunking needed to house CCTV cabling.'

She then asked if the investigation had taken place.

RW -no, not yet

Action: James Deamer will contact VP to arrange a time and date for a site visit.

2.2 AE – proposed the minutes of the 2013 HRAG AGM be agreed. JM –seconded the proposal.

A vote was taken and the minutes were agreed.

3 Chair's Report - Andrew Tuck

- 3.1 AT it has been a difficult year for HRAG. With changes to the Area Panels coming into force from September and the loss of HMCSC being responsible. The loss of HMCSC in particular has removed one of our main routes by which we could voice our concerns on issues effecting residents living in high rise properties. It was also a valuable means by which we could speak to councillors. He then gave an overview of the work the committee had been doing during the past twelve months.
- 3.2 AT then mentioned HRAG have been working closely with the council's ASB team on providing better security, ASB issues and how best to deal with the problem of rough sleepers. The work is ongoing.
- 3.3 AT other issues HRAG have been working on include communal aerial service charges, re-wiring homes and the maintenance of communal ways, balconies and windows.
- 3.4 AT there are a number of other issues outstanding. The outgoing committee will be passing these onto the incoming committee for them to pursue.
- 3.5 MM-W asked what tenants could expect post re-wiring of their property.
 - AT a Mears visit probably from James Pauley.
- 3.6 RK what are the council intending to do about trade buttons in blocks where residents want the timings changed.
 - RW we have spoken to Housing Customer Services. The policy on trade buttons is that when a request is received asking to change the timing all residents living in the block will be consulted and the decision will be based on the wishes of the majority.
- 3.7 VP how are costings for communal aerials affected if the equipment is stolen as was the case at Clarendon House.
 - JM –the council's insurance doesn't cover items under the value of £10000 so it is the resident's responsibility.
- 3.8 AH raised a point of order and asked that the meeting kept to the agenda.
- 3.9 For a full version of the chairs report please see appendix 1.

4 Treasurer's Report - Linda King

- 4.1 LK said that as the AGM was being held at the beginning of September this year. She has been advised by the Resource Centre who are holding the books at present that HRAG year is not complete until the end of September so the books would not be closed for this AGM. When the Resource Centre returns the books they will be handed over to the new treasurer.
- 4.2 LK at the time of the AGM in 2013 the HRAG account held £195.93. At present there is £159.95 in the account. The £35.98 spent for 2013-14 was for stationary costs. A photo copy of the books and bank statement is available on request for anyone wishing to see them.
 - JM proposed and VP seconded the proposal that the treasurer's report be accepted.

A vote was taken and the treasurer's report was agreed.

5 Lift Programme - Rosie Wakley

- 5.1 RW circulated copies of a hand out of the proposed lift replacement programme for 2015-16 and gave an overview of where the council is with the programme at present. Giving details of current works and those for the rest of the financial year 2014-15 and for the financial year 2015-16.
- 5.2 RW to date 29 of the 92 lifts identified as being in need of replacement have been replaced. This is a milestone as we are now almost a third of the way to completing the replacement programme.
- 5.3 RW –we are currently replacing lifts at:
 - Leach Court 4 lifts in blocks 2 and 3
 - Hereford Court 2 lifts
 - Nettleton Court 2 lifts
 - Dudeney Lodge 2 lifts
 - St. James House 2 lifts
 - Wiltshire House 2 lifts

As an addition to this year's programme work is due to start on replacing the lifts at Highcroft Lodge and Philip Court after Christmas.

- 5.4 RW due to the success to date of the programme which started in 2012 and was scheduled to take ten years to complete it has been truncated into a 7 year programme. This means the programme for the financial year 2015 –16 differs from that first published and now will be:
 - Bristol Estate –(7 Flower Blocks)

- North Whitehawk (Kestrel Court 2 lifts, Kingfisher Court 2 lifts and Swallow Court - 2 lifts)
- 5.5 RW criteria used to decide the order the lifts are replaced include age of equipment combined with the number of breakdowns reported within a given time. The 2015-16 programme is dependent on budget approval and leaseholder consultation being passed unchallenged. If additional funding for financial year 2015-16 is provided the remaining 4 lifts in North Whitehawk (Heron Court & Falcon Court) will be added to that year's programme. The budget decision and updated programme once agreed will be available to view on the council's website. The programme is reviewed annually and may be subject to alteration.
- 5.6 RW since Liftech started to replace lifts in 2012 the old lifts have been working better. This is because we now have spares from the lifts being replaced.
- 5.7 RW we have been asked to look into ways of further reducing the time span of the programme and it is hoped to make it a 5 year programme which will then end late 2017 or early 2018. If this is to happen the yearly budget will need to be increased and the schedule of works revised. The proposal needs Housing Committee approval to be adopted.
- 5.8 VP –has a date been set for Housing Committee consent? RW no, not yet.
- 5.9 VP are Brighton and Hove lifts the same?
 - JD there are similarities but, not in all cases.
- 5.10 RW we are harvesting parts where possible.
 - VP where are the parts being stored?
 - JD some in the lift room at Hereford Court and other lift rooms across the city. Liftech have a warehouse in Dartford but, it means a half day delay in getting parts.
- 5.11 RK asked it be minuted that RW and JD be thanked for their work in getting the lifts replaced at Nettleton Court and Dudeney Lodge.

6 Elections

- 6.1 JM thanked AT and LK for their work on behalf of HRAG during the last year.
- 6.2 The chair and committee stood down and handed the meeting over to ST (Resident Involvement Officer) to conduct the elections.
- 6.3 ST explained the process to those present and then asked for nominations to the following posts:
 - Chairman there were none offered.
 - Secretary there were none put forward

 Treasurer – Mike McRory-Wilson put himself forward and was seconded by Jason Williams

No further nominations were offered so a vote was taken and MM-W was elected treasurer.

6.4 ST – then asked for nominations for committee members saying that seven committee members were needed.

Nomination for committee:

- Ann Ewings put herself forward and was seconded by Jason Williams
- Jason Williams put himself forward and was seconded by Ann Ewings

No further nominations were received so votes were taken and AE and JW were elected to the HRAG committee.

- 6.5 ST HRAG needed to elect a representative to a new task and finish group being set up to look at ways to strengthen the Area Panels. She then asked for nominations for a representative to represent HRAG on the new task and finish group.
- 6.6 JM said as there had not been enough people elected to form a committee then no further elections could be held at this time.
- 6.7 At this point MM-W asked that a city wide meeting be called to elect the HRAG committee.
- 6.8 VP believed there had been confusion over the meeting and that there needed to be a letter sent to all high rise residents explaining the role of HRAG and to invite them to the next meeting. A HRAG newsletter would also be of benefit.
 - BS agreed and felt people didn't know what is involved in running HRAG.
- 6.9 JM proposed the AGM be adjourned and reconvened in six weeks.
 - VP seconded the proposal.

A vote was taken and the majority voted in favour of agreeing the proposal.

- 6.10 JM at the next meeting we need to decide if there is a need for HRAG to continue.
- 6.11 HB said HRAG is guided by its own Terms of Reference and that it didn't need to elect a chair and secretary to continue; it is a resident led group.
 - JM asked HB if she had read the Recognition Policy and felt that if she hadn't she should before making any further suggestions.
- 6.12 VP HRAG meetings used to be held at different venues maybe always holding them at Essex Place has affected attendances?
 - LK attendances at Essex Place are higher than at other venues.

- 6.13 AT it has been difficult chairing HRAG. I have felt alone as there is little support for HRAG from residents.
 - VP the changes are responsible for a split between tenants and the council.
- 6.14 AH asked that at the next meeting the roles of HRAG officers be explained to those who attend.
- 6.15 VP the previous chairman set up a HRAG website but, it can't be edited as the password has been lost.
 - AT the website still exists and can be edited as the password has been re-set. I was shut out of Facebook and didn't receive much of a handover from the previous chairman. However, the information is now stored on a memory stick and can be handed over to the new committee.
- 6.16 MM-W we need to get as much assistance as possible from the council before the next meeting to ensure it is a success. The meeting needs to be before the last week in October as the clocks go back and dark nights and bad weather effect attendances.
 - ST will liaise with the council and Bernie Sullivan, John Lanceley, Alan Hale, Ann Ewings, Jason Williams and Mike McRory-Wilson over the arrangements for the next meeting,
 - CB proposed Thursday 23 October as the date for the reconvened AGM.
- 6.17 RK felt tonight's meeting had been a waste of time and that at future meetings councillors and other guests should be invited to sit on the top table.
 - MM-W -disagreed
- 6.18 Meeting closed.

'Working for Council Leaseholders across the city'

Minutes of LAG Committee Meeting

Monday 8 September 2014, 6.00pm to 8:00pm Hampshire Lodge

1. Present: Linda Shaw, Tony Worsfold, Muriel Briault & Dee Howland

Officers: Dave Arthur (BHCC), Simon Pickles (BHCC), Hilary Edgar (BHCC) and Becky Purnell (BHCC)

2. Apologies: Were offered from Keely McDonald and Becca Mann

Introductions were given and the chair opened the meeting.

- 3. Update on Resident Involvement –How do leaseholders fit into the new arrangements? (Hilary Edgar & Becky Purnell)
- 3.1 HE –gave an overview on the changes to Area Panels that take affect from September 2014. She has written a paper on Changes to Area Panels (copies were circulated) that went to the last round of Area Panels.

The Area Panels now follow ward boundaries and as a result some of the Tenant Associations are now members of different Area Panels. The biggest change being to the East Area Panel which now has 7 Tenant Associations. Central has 20 Tenant Associations, North 16 Tenant Associations and West 13 Tenant Associations.

- 3.2 HE the changes will have an effect on the membership of the Service Improvement Groups (SIGs) as representatives elected from Area Panel to these groups may now be in a different area to the one they were elected originally to represent. They will stay as members of the group as they were elected to serve for two years. We will try to fill vacancies on the SIG's through elections at September's Area Panel's.
- 3.3 HE- the Area Panels are currently chaired by a councillor from the Wards, they held an internal election. After the local elections they will be chaired by a member of the Housing Committee.
- 3.4 HE the changes also affects the Estates Development Budget, and at the start of the next financial year 2015-16 each of the four areas budgets will be re-calculated based on the number of homes in the areas.

'Working for Council Leaseholders across the city'

3.5 HE –we are setting up a task and finish group to meet 3 or 4 times to look at ways to strengthen Area Panels and would like a representative from each of the four city wide groups together with one member from each of the Area Panels to join the two members (Chris El-Shabba & Ann Ewings) already selected from the Involvement & Empowerment SIG to make up the group.

Agreed: After a discussion it was decided Tony Worsfold would be LAG's representative on the group and that Linda Shaw the deputy and attend if he was unavailable.

The group will be looking at whether the city wide groups should have representation at the Area Panels. The Tenant Disability Network is elected from the Area Panels and high rise and sheltered are present through associations; but leaseholders could be under-represented.

- 3.6 TW –asked if HE's paper was going to any other groups for discussion. HE –no but, the recommendations from the group may go to Housing Committee for consideration.
- 3.7 TW does LAG need representation on all four area panels?

HE -this is an issue for LAG.

LS –having a representative on all four panels would make it easier to report back to LAG.

DA – these are issues for the working group. Maybe LAG should consider changing their Terms of Reference.

3.8 BP –the Task and Finish group will be considering the merits of having one city wide Area Panel looking at policies with the others being local Area Panels.

TW – a city wide Area Panel could almost be another City Assembly.

- 3.9 TW thought it would be easier if the city wide group's constitutions were the same as Tenant Associations.
- BP The city wide groups are tenant led and it is for them to agree their constitution.
- 3.10 TW- has there been any feedback from the other city wide groups.

'Working for Council Leaseholders across the city'
HE – not yet but, it is an agenda item for Wednesday's Sheltered Housing Action Group meeting.

3.11 BP –on 18 November (to be confirmed) there will be free social media training available (for Facebook & Twitter) at Jubilee Library if anyone was interested.

LS will attend for LAG.

Action: BP will email LS details for the training.

3.12 BP- does LAG want voting rights at Area Panel.

Agreed: The group agreed that they did.

3.13 BP – Tenant Only or Resident Only meetings are facilitated by the Resource Centre. Each Area Panel has its own TO or RO meeting where residents raise items for the blue pages for officers to respond to; however it is always quicker to make a complaint or enquiry rather than wait for a meeting...

3.14 BP –the minutes from the last LAG meeting ask that a copy of the Resident Involvement Officer's job description be made available. She then went through their roles as set out in the job description.

LS -this was asked for so we know which issues they can help us with.

Action: A copy of the RIO job description will go out with the minutes.

3.15 HE -asked how often LAG met?

LS –six times a year.

- 4. Consultation on the new Asset Management Strategy -Simon Pickles (Housing Stock Review Manager).
- 4.1 SP –provided those present with a hand out that gave an outline of the major issues for leaseholders from the 75 page report that went to Housing Leadership on the proposed new Asset Management Strategy. The aim of the strategy is to make the best use of the housing stock and identify opportunities for new builds on HRA land.

'Working for Council Leaseholders across the city'

- 4.2 SP there are three key objectives and these are:
 - Make best use of housing assets –properties, residents and staff
 - Step up engagement —to gain a shared understanding of what is important to residents and encourage people to get involved
 - Raise the standard of both external and internal communal areas by making them tenure neutral

The Property and Investment Team is determined to be outward looking and it is now time for the council to decide what they want their estates to look like in future. Ultimately, in the next 20 years, we would like them to be 'tenure neutral' so it is difficult to differentiate between council and private sector estates.

The new structure of the strategy is broken down into 4 sections: Buildings, Places, Land and People.

Buildings

4.3 SP – there are 3 leasehold related strategic principles for buildings those being:

- Investment will be guided by the results of the stock review survey (10 to 15% of the stock), unless there are good local and business management reasons for investing in other properties
- Future programmes to be transparent –delivering efficiencies for client and contractor
- Continue the cost effective strategy of targeting medium and high rise blocks for refurbishment and thermal efficiency upgrades.

If scaffolding has been erected we will look to carry out as many scheduled works as possible at the same time to affect a cost saving.

4.4 DH –asked if this was in operation at present as the railings at Chates Farm Court were not painted when the scaffolding was up.

SP- were you given a timescale for the painting of the railings?

DH -no.

LS –forward planning has always been contentious.

'Working for Council Leaseholders across the city' 4.5 TW –mentioned he lived in Warwick Mount and had received a planning application.

DA – a planning application is needed for buildings being cladded (change of appearance). Mears architect arranges planning consent before the council consult leaseholders.

Places

4.6 SP- again there are 3 leasehold related strategic principles for places. They are:

- Raise the standard for external and internal communal areas –making them tenure neutral
- Design in community safety and design out crime and ASB
- Adopt a maintenance free component replacement policy –use UPVC where and whenever possible to prevent the need for painting
- 4.7 SP –planned actions are to be put in place to help achieve the strategic principles. Cyclical redecoration, lighting and flooring programmes for blocks will be introduced. Major works -community and corporate colleagues will be consulted on hard and soft landscaping and opportunities to improve bike storage.
- 4.8 LS cyclical maintenance programmes used to be carried out every 7 years. The reality is that they are not being done and there are some internal communal decoration works that have not been done for 40 years.
- SP Mears are now doing the cyclical redecoration programme but it won't be every 7 years. We are now looking at every 10 years.
- DA external works normally need doing more often than internal works.

Land

- 4.9SP 4 leasehold related strategic principles have been identified for land:
 - The potential to create accommodation within existing buildings –e.g. proposals to convert the unused communal kitchen at St. James House into 3 flats, and elsewhere we are considering converting bin stores to flats

'Working for Council Leaseholders across the city' SP- this could have a positive impact for leaseholders –additional tenants in a block could mean lower service charges.

LS – having bins outside will make estates untidy.

SP –we will ensure there is proper containment. The aim is to convert 5 bin rooms a year.

- Create accommodation within an expended envelope –by building outward and upward –building 3 or 4 extra floors on medium rise blocks
- Rank estates for regeneration based on; asset data, deprivation statistics, development potential and neighbouring regeneration projects
- Consider disposal of land and buildings –if it is in the council's best interest as the asset has become a financial liability

There are planned actions —we will propose to members the disposal of the freehold of blocks where we have no tenants as we still have management and maintenance liabilities but, only cover our costs. A review is planned of the current policy of selling loft spaces to top floor leaseholders.

- 4.12 MB what will happen to the new Asset Management Strategy if there is a change in administration after next year's council elections?
- SP –said it would depend on the new administration and what their policies and priorities were'.
- 4.13 SP mentioned developers had asked to buy the land between Warwick Mount and The Stag but we are advising against it. We are looking to buy general fund sites to develop and the NHS has sites we may be able to buy to develop.
- 4.14 SP we will only dispose of HRA buildings in exceptional circumstances.

People

- 4.15 SP we will put people at the centre of Asset Management by improving our feedback data gathered from residents, giving us a better understanding of the long-term needs of tenants and leaseholders in different property types and geographic areas.
- 4.16 SP –there are two leasehold related strategic principles for people:
 - To justify maintenance costs to leaseholders

'Working for Council Leaseholders across the city'

- Ensure Property and Investment team has necessary skills to reduce the need to use external consultants and speed progress.
- 4.17 SP- planned actions for the above strategic principles include:
 - Supplying technical and financial advice to leaseholders to help facilitate the efficient collection of charges
 - Use leaseholder feedback to amend specifications or methods of operation on site
 - Support leaseholders concerns when proposing environmental improvements
 - Use urban designers and landscaping specialists on major works projects –giving them a less municipal feel
- 4.18 TW asked when it was hoped the new Asset Management Strategy would be approved?
- SP housing committee will not approve unless we have consulted widely. It will need to go to the Housing Leadership team again and then housing committee for approval, but hopefully by March 2015.

5. Minutes from the AGM and matters arising.

Page 1 Point 4.5 DA – has checked and the LAG minutes are on the council's leaseholder web page. He made changes as some of the information was out of date. He also proposed that the committee may wish to look, at the next meeting, at what was actually up on the website, and propose any changes of amendments they might want to see.

LS agreed.

Page 2 Point 5.6 LS – there are some outstanding issues following meeting with Eve Hitchens over the role of Neighbourhood Officers and their participation with estate inspections.

DA –if you have specific questions we can get you the answer.

LS –could we ask Robert Keelan for a copy of the Neighbourhood Officers job description and could he let us know who is responsible for ensuring the actions identified on estate inspections get done.

DA – Yes. However, we have a one stop shop now. So if there are actual issues like cleaning not being done, for instance, or disrepair, if you call Housing Customer Services they will take up the case and forward it to

Contact: Linda Shaw (Chair) 07807 560711 / 01273 819312 Keely McDonald (Resident Involvement Officer) 01273 293870

'Working for Council Leaseholders across the city' whoever is responsible for dealing with it. In that way, leaseholders shouldn't have to be bothered with having to track down the team that actually does it.

BP –dates of estate inspections can be found on the council website.

Page 4 Point 4.8 DA –it is LAG's web page so you can post what you like on it.

Page 5 Point 5.7 LS – one of the leaseholders at Sylvan Hall received a letter from the council regarding her not replacing her front door with a fire safety door and I have spoken to a solicitor on her behalf.

DA – the fire safety door replacement programme has been ongoing for a number of years. Leaseholders were given 12 months to get their doors replaced otherwise legal enforcement action is taken. She will have received the letter being one of the next batch of leaseholders identified who have not complied.

LS –can payment be staggered for people on a low income?

DA – No, because the council aren't providing the service. The council have arranged for Mears to provide quotes but, leaseholders can get them fitted cheaper if they can. It is entirely the leaseholders responsibility. In Hove, you will need to apply to the council for consent if you wish to fit your own door. This can be done by contacting the Leasehold Team.

Minutes – Agreed as a true record

6. Update on providing information or repairs costs billed in the Certificates of Expenditure -DA

DA - thanked the committee for its input and good ideas at the previous meeting. He has worked up some examples of what a Certificate would look like with a note to say that further information about repairs, if desired, were available on request from the Leasehold Team. Also a revised breakdown of repairs, ordered by completion date and also with a note to say that original job summaries on which payment is demanded from BHCC for any individual jobs were also available on request.

The Committee expressed satisfaction that progress had been made on this issue.

7. Reports and Feedback from LAG representatives on committees or consultative groups

'Working for Council Leaseholders across the city'

7.1 DH – has been to two Tenancy SIG meetings. At the first meeting there was a speaker who spoke about ASB. His main message was to keep reporting ASB, get crime numbers and don't give up. At the last meeting we began a project to look at making improvements in other areas and paid a visit to Buckley Close in Mile Oak.

8. Any Other Business

8.1 MB –the next City Assembly is on 15 November from 9.30am until 3.30pm and will be held at Clarendon Villas in Hove. It will cost £400 to hire but, this includes a PA system and they will set the rooms up for us.

BP- the venue was a school but is now a church.

9. Next Meeting.

9.1 3 November 2014, 6pm -8pm at Hampshire Lodge

Minutes of the Sheltered Housing Action Group Annual General Meeting

Held on Wednesday 10 September 2014 10.00am-12.30pm Leach Court, Park Street, Brighton.

Present: Roy Crowhurst (Chair) (RC), Paul Agius (Evelyn Court, West) (PA), Joyce Bean (Elwyn Jones Court, North) (JB), Peter Bentley (Lindfield Court, North) (PB), Tony Brown (Evelyn Court, West) (TB), Jean Carter (Evelyn Court, West) (JC), Alan Davies (Rose Hill Court, North) (AD), Jean Davis (Leach Court, Central) (JD), Kath Davis (Broadfields, North) (KD), Tony Ferguson-Cutler (Lavender House, Central) (TFC), Bette Lewis (Jasmine Court, North) (BL), Peter Lloyd (Pensioner Action) (PL), Ron Lunn (Broadfields, North) (RL), Mary Moore (Muriel House, West) (MM), Tomm Nyhuus (Somerset Point, Central) (TN), Charles Penrose (Sloane Court, Central) (CP), Walter Sargison (Broadfields, East) (WS), Ernie Tidy (Churchill House) (ET), Elizabeth Tinkler (Laburnum Grove, North)(ETi), Colin Vincent (Brighton And Hove Older People's Council)(CV), Marian Walker (Leach Court, Central) (MW), Jonathan Woolven (Jubilee Court, East) (JW)

Officers: Hannah Barker (Resident Involvement Officer) (RIO) (HB) Chantel Cooper (Resident Involvement Assistant – Minute Taker) (RIA) (CC), Peter Huntbach (Older Persons Housing Manager) (PH)

Councillors:

Apologies: Cllr Bill Randall (Chair of Housing BHCC), Cllr Jarrett, Rachel Chasseaud (Head of Tenancy Services), Beryl Snelling (Sloane Court, Central), Tom Whiting (Observer).

- 1. Welcome and introductions
- 2. Minutes of the last meeting
- 2.1 Chair queried that, since this was an AGM, shouldn't the group have a copy of the minutes from the previous AGM?
 - HB: Yes, she apologised, this was an oversight on her part
 - (HB printed off copies of the previous AGM during the meeting and distributed to the group).
- 2.2 Matters Arising from Minutes of the last AGM on 11 September 2013
- 2.2.1 (p8) Muriel House. Regarding batteries for entry fobs

It was asked whether this issue was ever resolved.

A – PH: There is no supply of these kept in the Scheme Managers' offices as far as he knows.

Action: PH to check in the Scheme Manager's office here at Leach Court during the break.

One of the group commented how his Scheme Manager changed the battery in his on the one occasion that it's needed it.

Another member of the group advised yes, some people's Scheme Managers have changed theirs but charged them £0.60p for the battery.

Action: PH to clarify whether tenants should be charged for replacement entryfob batteries where these have been supplied by their Scheme Manager.

Post-break Up-date: PH rang the Repairs Desk. It's the tenant's responsibility to replace entry-fob batteries. The whole issue however, became a moot one when one of the group advised that Mears service the doors annually and, when they do, they issue tenants with a new fob which has a new battery in it and these batteries should last a year, taking them up to the next annual service and issue of new fobs. Another member of the group advised that everyone gets given two fobs so, if the batteries of one fob run out within the year, the tenant can use the other fob as a spare. So the problem is solved.

However, if, in the rare instance, the batteries of both fobs a tenant was supplied with run out within the year between services and fob renewal, it is the *tenant's responsibility* to replace them.

- 2.3 Matters Arising from the Minutes of the Last Meeting 9 July 2014
- 2.3.1 (p7 5.4) Further to under-the-counter fridges: the same group member who advised that her fridge-freezer was difficult to defrost because the plugs were located underneath the work surface and you had to pull the whole thing out in a limited space to get at them, added that this is *after* a new kitchen had been fitted at the beginning of 2013.

Chair commented that he had spoken to Mears about this previously and understood that plug sockets would be *above* the work surface in all replacement kitchens.

So how do we now get this issue sorted?

A – **Action:** PH will refer it to Mears to get it sorted out.

Minutes – both sets of minutes were agreed as an accurate record.

3. Chair's Communications

3.1 Chair advised that Rose Haines, former S.H.A.G rep for Sanders House and S.H.A.G. stalwart has died. She will be sadly missed. The group held a one minute silence for Rose.

4. Elections

AGENDA ITEM 34C

- 4.1 Group agreed to swap this item with Peter's update as HB, the presiding officer at this election needed to leave today's meeting early.
- 4.2 Group were offered the option of a secret ballot but chose to have an open ballot.

4.3 S.H.A.G AGM Election Results 10 September 2014

Position	Nominee (s)	Nominator	Seconded by	Elected
Chair	Roy	Jonathan	Kath Davis	Roy
	Crowhurst	Woolven		Crowhurst
Vice-Chair	Charles	Jean Davis	Roy Crowhurst	Charles
	Penrose			Penrose
North Area	Kath Davis	Roy	Jean Davis	Kath Davis
Representative		Crowhurst		
East Area	None			VACANT
Representative				
Central Area	Jean Davis	Charles	Roy Crowhurst	Jean Davis
Representative		Penrose		
West Area	Jean Carter	Mary Moore	Jean Davis	Jean
Representative				Carter
Area Panel	Roy	Charles	Jean Davis	Roy
Task and	Crowhurst	Penrose		Crowhurst
Finish Review				
Group				
Representative				
Home Service	Tomm	Self	Charles Penrose	Tomm
Improvement	Nyhuus			Nyhuus
Group				
Representative	Er i u	0.16	D 0 1 1	F
Home Service	Elizabeth	Self	Roy Crowhurst	Elizabeth
Improvement	Tinkler			Tinkler
Group Deputy	Jana Davia	Oalt	la a a tha a a	Jana Davia
Neighbourhood	Jean Davis	Self	Jonathan	Jean Davis
& Community Service			Woolven	
Improvement				
Group				
Representative				
Neighbourhood	None			VACANT
& Community	110110			V/ (O/ ((V)
Service				
Improvement				
Group Deputy				
Tenancy	Jean Carter	Mary Moore	Charles Penrose	Jean
Service		_		Carter
Improvement				
Group				
Representative				
Tenancy	Mary Moore	Jean Carter	Charles Penrose	Mary
Service				Moore

Improvement Group Deputy				
Involvement & Empowerment Service Improvement Group Representative	Charles Penrose	Self	Jean Davis	Charles Penrose
Involvement & Empowerment Service Improvement Deputy	Allan Davies	Self	Charles Penrose	Allan Davies
Business & Value for Money Service Improvement Representative	Roy Crowhurst	Jonathan Woolven	Charles Penrose	Roy Crowhurst
Business & Value for Money Service Improvement Deputy	None			VACANT

5. Update from Peter Huntbach on Policy

- 5.1 Thanked this group's reps for their work over the last year.
- 5.2 Updated the group on where we were this time last year and where we are now.
- 5.3 We now have a draft policy.
- 5.4 Scheme Managers

CP interviewed two last week, one of which was offered the job and is just going through routine employment checks.

We have gone from staff putting in 777 hours per week (equating to 21 Scheme Managers) overall last year to 829 hours per week overall.

2 more Scheme Managers are being recruited.

However, even with these 3 new members of staff, we will still be 59 hours per week under par (the equivalent of 1.5 Scheme Manager posts' worth).

So, although more Scheme Manager hours are being put in than before, we will still be 59 hours per week short.

Group suggested that the new members of staff should be invited along to a SHAG meeting. PH was happy with this.

5.5 Lettings

Project plan been agreed by leadership.

Senior Manager is Sylvia Peckham.

Project Manager is Satti Sidhu – she would like to re-visit a SHAG meeting to give lettings input as soon as possible.

The aim of the project is to make the lettings process better for tenants - to make it more 'human' - and to simplify it for BHCC staff.

700 have currently expressed an interest in Sheltered Housing – all in A, B, C or D priority bandings (with Band A being the highest priority). However, still too many are bidding for properties but not accepting those offered – this incurs costs, not least lost rent monies, and involves administration.

There's a trade-off between getting places re-let quickly and getting them re-let to the right person.

120-150 sheltered properties become vacant a year.

5.6 Questions and Comments

Q – Theoretically-speaking, is it possible to move from Sheltered Housing to Patching Lodge?

A – PH: Yes. Moves from Sheltered Housing to nursing or residential homes where extra care is available do happen. PH is working in association with the NHS, looking at how to support the most frail.

The 'Better Care Strategy' – PH is considering inviting the Better Care Strategy along to a SHAG meeting.

5.7 Stock Review Report

Chair is disappointed that the Stock Review report has not yet been published or seen. It's been far too long.

The review is an important part of what we're doing in SHAG. It's a *vital* component of everything which this group wants to do. The delay in its publication makes it feel like it's being 'kept' from the group.

PH apologised for this delay. He has chased this with Rachel Chasseaud and management, stressing SHAG's keenness to see the report and the fact that it's not been seen yet leads to rumour and speculation.

Chair will chase Rachel Chasseaud himself.

A group-member suggested that if the delay is due to problems, it should be sent to the group as group 'has the heads' which could help solve these problems.

Q – CV to PH: Would it be helpful if Brighton and Hove Older People's Council raised the issue of the delay in the Stock Review Report at their business meetings and public meetings?

A – Chair: Yes, it would be worth looking at using this forum.

Interval

6. Change of Name

- 6.1 Feedback from 13 August's Tenant Only meeting regarding the proposed name change of the Sheltered Housing Service and of this group re-ignited discussion on the subject.
- 6.2 Majority preferred 'Seniors Independent Living' in some shape or form or 'Seniors Housing Independent Living'.
- 6.3 CP: Is keen that the new name should be something which retains the acronym 'S.H.A.G.' because it is an acronym which gets people's attention.
- 6.4 Chair is keen somehow to include the 'Independent Living' element and stress this aspect of the service because this is key.
- 6.5 PH: 'Senior Housing' has a different 'feel' to it to 'Older Person's Housing. The word 'senior' has a positive connotation when talking about age whereas the phrase 'Older Persons' does not, and is more in keeping with the ethos of the new Draft Service Offer.
- 6.6 CP: What about 'Senior Housing Action Group', so the 'S.H.A.G.' acronym is retained, with 'Independent Living' underneath as a strap-line?

(This suggestion provoked some discussion as to whether 'Independent Living' was a bit of a misnomer because the schemes have scheme managers, which in turn prompted some discussion as to whether the job title was a bit of a misnomer too – the Scheme Manager is there to support and advise, not manage.

Chair: Yes, but there are two ways of looking at it: the Scheme Manager manages the building.

CP: But not the people.

Chair: The Scheme Manager is there if you need them, like a GP, so effectively you *are* living independently. Besides, one would query whether someone was suitable for 'Sheltered Housing' if they couldn't live independently – this is why face to face interviews with potential sheltered housing residents would be useful, to ascertain whether they might be better off going into a residential or a nursing

home instead.

PH: Originally, sheltered housing was for those who could live independently and make plans for themselves (with some low level, preventative support) but, over time, lines have got blurred and sheltered housing has begun to be seen more as supportive housing – hence the confusion. Name therefore needs to reflect where we're going policy-wise as a service i.e towards more independent living.

- 6.7 PL: We need somehow to get the community aspect of sheltered housing in there either in the name or the strap-line there're a lot of older people living independently in the city who live alone and don't see anyone one day to the next and so are lonely. With sheltered housing, you get a community, so community is an important aspect of sheltered housing too.
- 6.8 PH: We need a name and a strap-line.

CP proposed dropping 'Sheltered' from the service's name and replacing it with 'Senior' so that the group becomes the 'Senior Housing Action Group' and retains the acronym 'S.H.A.G.' JD seconded this.

The group agreed.

RC proposed 'Independent Community Living' as a description of the service and its strap-line.

The group agreed.

So the service is now 'Senior Housing – Independent Community Living'.

6.9 Final comment

PH: Eligibility for the newly re-named Senior Housing service (i.e via age) still needs to be looked at.

7. Guest Room Bids

- 7.1 Sloane Court: approximate cost £100. 3x twin bedding sets, 6x single sheets. **Agreed.**
- 7.2 Elwyn Jones Court : approximate cost £375 (revised down from £780.00):

3x Lamp-shades

3x touch lamps

3x electric kettles

6x mugs

3x chairs

3x pictures

3x bathroom bins

3x notice boards

3x desk fans

Notice-boards were queried/ declined. The council supplies notice-boards. Mugs were queried – couldn't these be borrowed from the kitchen at Elwyn Jones Court?

Pictures were queried - PH suggested that these could be supplied by Fabrica. Desk fans were queried – are these really required? A – JB: Yes! The guest-rooms at Elwyn Jones Court are like saunas and they get a lot of use. One fan is required per room (There are 3 rooms).

Deferred: to be revised and re-submitted. Revised bid, without the notice-boards, pictures and mugs to be resubmitted next round. Elwyn Jones Court to seek assistance from Jayne Halls and Peter Huntbach in the Sheltered Housing Team if required.

PH: With these bids, value for money is always foremost in one's mind. As the group pointed out, sometimes there's better ways to get hold of some of this stuff e.g pictures could be supplied by Fabrica etc.

It was suggested that the guidance on what the Guest Room Bid budget was for should be dug out for Elwyn Jones Court to refer to.

Action: PH will do this.

7.3 Elwyn Jones Court: approximate cost £431 (revised down from £1066.00):

12x duvet sets
12x fitted sheets
12x mattress protectors
6x pillow protectors
8x single headboards

It was queried why so many sets of bed-linen were required. Existing bed-linen is faded due to wear and tear and doesn't go with the new colour scheme.

It was asked whether all 3 of Elwyn Jones Court's guest rooms needed to be updated at once?

A – PH: The guest-rooms at Elwyn Jones Court *are* heavily used. But it *is* up to the group whether they are all renovated at once.

Deferred: bid to be resubmitted, split into three, one bid per room, just in case.

JB: The residents of Elwyn Jones Court had wanted all the guest-rooms done at once, particularly as they've all just been painted.

JW: It would be daft to renovate them one at a time if they've all just been painted. Should do all three together. If you are going to have a guest room, you should make it nice.

PH: Suggested that guest-rooms should be discussed at a future meeting.

8. Round Robin

8.1 MM: Muriel House – garden is all overgrown and out of hand. Would like to get a gardener in to tidy it up, will pay out of TA funds. She has a man coming today to make an estimate.

PH: Is happy, in principle, for additional gardening work to be done however, the following should be done first:

- Ensure that BHCC grounds maintenance staff are doing what they are supposed to be doing at Muriel House.
- Should speak to the Scheme Manager about their intentions

Action: PH will speak to Nina Elderfield, the Scheme Manager at Muriel House.

Once this has all been checked into, MM will need to take the estimate she has obtained to her committee so she can request funds.

8.2 ET: Is there an update regarding the installation of solar panels at Churchill House?

A – PH: Solar panels are being put in. Programme is going to the Scheme Managers.

- 8.3 CV: The Older Person's Council (OPC) has a public AGM on 23 September 2014, 10am, Jubilee St Library. 2 senior officers from the Care Unit will there giving a presentation on the new Care Act. There will be an update on the changes in the provision of care which are due to take place in the city.
- WS: Possible for a shrub-shredder to be purchased for Broadfields via EDB? Is worried this might not be permitted on the grounds of Health and Safety.

A – PH: This is a local decision for Broadfields, not a decision for the central Sheltered HousingTeam. Advised WS to talk to his SM about how this might be done safely.

8.5 BL: The Payback Team have taken to leaving sacks of garden rubbish at the back of Elwyn Jones Court, where they are piling up whereas before they used to take the rubbish away.

A – PH: Go back to the Payback Team or Chris, the Scheme Manager at Elwyn Jones Court.

A – BL: Chris has been told.

Action: PH to follow up on and resolve behind the scenes.

AGENDA ITEM 34C

- 8.6 PH: Promoted a free event at Fabrica Art on 11 September 2014
- 0. Next meeting will be held on Wednesday 12 November 2014, 10am-12.30pm, Leach Court, Park Street, Brighton.



Minutes of Tenant Disability Network Meeting

Held on Monday 11 August 2014 2pm-4pm Hampshire Lodge, Hampshire Court, Brighton

Present: Alison Gray (Chair) (AG), Muriel Briault (MB), Joe MacRae (JM), Jason Williams (JW).

Officers: Chantel Cooper (Resident Involvement Assistant (RIA) – Minute Taker) (CC), Darrel Clews (Local Authority Designated Officer) (DC), Hilary Edgar (Housing Service Operations Manager) (HE) Keely McDonald (Resident Involvement Officer (RIO) – Observer) (KM). Rebecca Mann (Resident Involvement Officer (RIO) (RM), Robert Nayan (Housing Strategy and Performance Officer) (RN), Sarah Posey (Head of Collections, Interpretation and Learning)(SP)

Observers: Barry Kent (BK), Arlene MacRae (AM)

Apologies: Sue Andrew (Adaptions Technical Team Admin), Trish Barnard (Observer), Jean Davis, Sarah Potter (Operational Manager, Housing Adaptions).

- 1. Welcome and introductions
- 2. Minutes of the last meeting
- 2.1 (p1 2.1) AG spoken to Welfare Rights: they are awaiting a response from TDN regarding the group's requirements.

Action: RM to chase Welfare Rights regarding a tailor-made training session for AG.

2.2 (p2 2.2) Monica Brooks' e-mail regarding mobility scooter charges

AG again queried why there was a flat rate for these charges, not varying, individual charge rates based on the differing build/conversion costs of the storage units concerned as a result of differing needs.

A – HE: Finance calculated the mobility scooter charges on the following basis:

The 4 scooter stores across the city were built between 2010 and 2013 as part of a project set up to address the issue of fire risk caused by scooters being stored in the communal areas of flats.

AGENDA ITEM 34D

The cost to build the 4 different stores varied depending on whether they were purpose built or the conversion of an existing facility.

In setting service charges for the stores BHCC has considered the project costs as a whole, rather than basing them on the actual cost of developing and maintaining each store.

This is the same method of setting charges that the council uses for other services, especially where the level of service being given is the same wherever you live. We calculate individual service charges per block for those services where the level of service varies from block to block such as grounds maintenance, cleaning and common ways electricity.

In the case of mobility scooters the total costs of build, borrowing costs, maintenance, electricity and administration are pooled together. This ensures there is consistency of charges and that each store is offered at a reasonable rate. If costs were set per store, the charge for the purpose built stores would be higher than the converted stores and this was deemed to be unfair given that all sites offer the same service – a store for the mobility scooter.

The variation in charges for car park and garage spaces is due to their location in the city rather than cost of construction – those that are close to the town centre where demand for spaces is higher, are more expensive than spaces towards the fringes of the city and are linked to the market rates in the City.

Councillor Randall has made a commitment to review the charge for mobility scooter stores after 6 months and this will happen in the autumn. This will look at the electricity consumption and assess whether the charge needs to be varied based on costs to date.

Action: HE to go back to Monica Brooks to check Robert Keelan's points.

- 2.3 (p3/4/5) The Chair gave a brief resume of Carelink's visit to the previous TDN meeting for the benefit of those group-members who were unable to attend, describing some of the 'gadgets' Carelink had talked about and how the Carelink system works.
- 2.4 (p6 3.18) **Action:** RM to chase Joel Caines, Carelink Plus regarding contacting Paula Harte, Operations Manager of Adult Social Services about possibility of Adult Social Care fund being used to fund Carelink for certain individuals who had been assessed, as part of BHCC's 'duty of care'.
- 2.5 (p7 3.18) **Action:** RM to chase Joel Caines for his promised article for the TDN newsletter
- 2.6 (p10 9.1) The Chair clarified that actually a survey had been conducted at Essex Place regarding mobility scooter storage and there was found to be no demand for it: there is no point in building something if there is no demand for it.

AGENDA ITEM 34D

- 2.7 (p10 9.2) JW still awaiting response from his RIO re mobility scooter storage at Hereford Court. Chair advised that he could address this with Robert Nayan, one of today's guests, who is the Project Manager for mobility scooter storage. instead. Robert's contact details will be provided later in these minutes.
- 2.8 (p11 3) Anti-scam booklets.

Action: RM to ask the Police to send some of these to TDN for distribution.

Minutes – agreed as an accurate record.

- 3. Scooter Storage (Robert Nayan)
- 3.1 RN is BHCC's Project Manager for the mobility scooter storage project.
- RN has a list of areas where a risk assessment has identified that a mobility 3.2 scooter storage area is required. He then meets and consults with the Tenants' and Residents' Association concerned. After this, he will either seek planning permission for a new build or contact individuals affected if the collective view is that some garage space should be converted to mobility scooter storage.
- 3.3 Chair stressed the importance of making that initial contact with people and consulting with them regarding mobility scooter storage. She cited a fellow group member's experience where the first she heard about the intended conversion of what had been 'her' garage to mobility scooter storage was the 'notice to guit' she received. Understandably, said group-member was guite upset about this.

RN: Apologised for the above. It was not intentional. Mistake was taking the collective view. Next time will consult with the individual concerned, after the collective view has been determined (ideally before said individual receives their 'notice to quit').

- 3.4 Chair is aware that BHCC's funds 'pot' set aside for the mobility scooter storage project has not been all used-up. So, it's about alerting people to the existence of this 'pot of money' and sign-posting people to it.
- 3.5 Robert's contact details are as follows:

Robert Nayan, Project Manager Mobility Scooter Storage

Tel: 01273 293021

Mobile: 07771 389430

E-mail: Robert.nayan@brighton-hove.gov.uk

4. **Darrel Clews and Sarah Posey, guest managers**

4.1 DC explained why he and Sarah were visiting TDN today. It is a response to the results of a BHCC staff survey, where it was felt that senior management needed to get more in touch with the grass-roots of the organisation, how it works in partnership with other bodies, how it engages with residents and how it 'lives' and applies its values. It is BHCC looking forward to changing how senior management operate. BHCC has directed that some senior managers should attend community group meetings like TDN to see how people work in partnership with one another and discover what senior management might learn from this in terms of devising policies etc. To this end, they would like to ask the group a few questions and get some feedback from it.

There are 2 other senior managers in their group. Plan is to write up feedback received, present it to the other two managers and then take two of the topics raised to work on.

- 4.2 DC introduced himself and gave the group a brief background of himself. His is a statutory role in safeguarding children. Basically, he helps BHCC deal with child protection allegations made against adult workers within the city eg within local schools, playgroups etc and works in conjunction with Ofsted and the local Safeguarding Children board etc. His colleague and 'opposite number' for safeguarding (vulnerable) adults is Michelle Jenkins, the Head of Adult Safeguarding.
- 4.3 SP introduced herself and gave the group a brief background of herself. She is the Head of Collections, Interpretation and Learning. She oversees the Royal Pavilion, the city's museums and art galleries (Preston Manor, the Booth Museum, Brighton's Art Gallery and Hove's Art Gallery) and local museum services. She is looking at reaching out to the local community via creative projects, hosted within the various venues and improving accessibility in venues to those with disabilities via consultation of advisory groups. Consultation like this has recently resulted in improved venue access for blind and deaf visitors. This is where TDN could come in....

Chair keen for TDN to get involved with this. Was involved in the Housing Adaptions Framework. Chair herself has been able-bodied and now is not so she can see things from both perspectives. As a disabled person she looks at things with different eyes to an able-bodied council officer so can spot things which they can't.

Echoed by another group-member who observed that when she was in a wheelchair for a short time as a result of a foot operation, suddenly everyday things which an able-bodied person takes for granted became difficult and people looked at her in a whole different light – some people just don't (or pretend not to) see you and some cut-across you as if you weren't there.

- 4.4 Question 1a) What is working well where collaborating with other partners (e.g. BHCC, Mears etc) is concerned?
- 4.4.1 Chair gave examples of where collaboration/partnership has worked well:

- The Adaptions Framework
- The Adaptions Leaflet

TDN have had someone from Allocations come in to talk to them. She would like to see properties which are suitable for conversion to accommodate a disabled person (e.g. ground floor flats) first advertised to people with disabilities when they become available.

Conversely, Home Move says that the Bristol Estate is disabled-friendly, it is *not*. It's up a steep hill and your mobility scooter batteries pack up before you get to the top. Moreover, the buses only run every 30 minutes.

4.4.2 Question 1b) What bits work well? The information received? Being listened to?

A – Chair: Being listened to. Being able to put one's own spin on things. Cited an example where BHCC was having trouble contacting a particular elderly tenant. This was because the elderly tenant concerned doesn't answer her phone and doesn't 'do 'e-mail. Chair became this tenant's contact.

4.4.3 Question 1c) What is working well with this meeting/group?

A –Chair: Group started about 10 years ago. In past it looked at things like trying to get drop – kerbs put in etc but these things were outside its control because it had no control over planning laws, so now the group focuses on things it can change.

It's about 'opening the eyes' of the able-bodied in the council and influencing them.

RM: role of the group is to help shape/influence housing from the perspective of the disabled.

Chair would like TDN newsletter to go out to all those listed as disabled on the Housing database, OHMS.

Chair advocated a 'buddy system'.

4.4.4 Question 1d) What is this group's relationship with councillors like?

A – Chair: Not good.

4.4.5 Question 1e) Issues which TDN reps have encountered?

Issue 1: BK is a Resident Assessor. He inspects void properties and the work done on them before they are re-let. Several times he has seen instances where carers or social services could've reported back to BHCC things they've spotted in people they've visited's flats which might be indicative of some kind of problem e.g. empty bottles lying around, a tenant's flat steadily filling with rubbish - a potential health and fire hazard – and not having done so. So BHCC is often unaware that these things are an issue until the property becomes void and is visited.

Issue 2: Chair advised that has been known for BHCC to go in and 'un-adapt' a property which had been adapted for the use of a disabled tenant on said tenant's death. This is crazy! Considering the cost, first of adaption and then of 'un-adaption' – a waste of money. Would make more sense to re-allocate the property to another disabled person.

4.5 Question 2: SP: What are the top 3 challenges to progressing this group's aims?

A – Chair/BK: Communication, communication and communication. For example telling TDN/ disabled tenants when properties which are suitable for adaption e.g. ground floor flats become available. TDN are happy to help BHCC identify such properties.

MB: added that BHCC needs to get the word out to disabled tenants that there are areas/ways in which they can get involved with things e.g. via Homing In.

Chair: suggested setting up a 'buddy system', particularly in high-rises whereby a vulnerable or disabled person's 'buddy' phones their charge once a week to check in on them and helps them with practical things e.g. helping them with their rubbish – getting them to leave their rubbish out for their 'buddy' to collect and take down to the bins for them. JM has done this for a neighbour and received a 'thank-you' card from her.

4.6 Question 3: DC: What do you think BHCC could do better in this current climate to improve for the future?

A – Chair: would like to see a more pro-active and speedier response from Adult Social Care. She cited an example where she acted as a 'Dignity Champion' on behalf of a vulnerable, elderly resident who was being taken advantage of by an unscrupulous person over a sustained period of time. She reported it to Adult Social Care on several occasions but didn't feel that they were taking it seriously.

She also cited another example, where it had taken Adult Social Care *two weeks* to come back to her about a potential problem with her medication, during which time she resolved the issue herself (meanwhile something could've happened in the interim...).

Action: DC and SP to send group their presentation once it is finished and to invite themselves back, perhaps with their two colleagues, to feed back their findings to the group.

5. Chair's feedback from Trafford Hall training

- 5.1 Chair was very enthusiastic about her recent tenant-training experience at Trafford Hall, Cheshire. This was her first experience of Trafford Hall and she can't speak highly enough of it.
- 5.2 What is Trafford Hall?

Trafford Hall is a government and national lottery funded institution, located in Chester, set-up to provide training to tenants and community groups.

5.3

The Resident Involvement Team has a 'pot of money' assigned to funding these residential courses and travel to/from them. Chair urged her fellow tenants to sign up for a course 1) because they are very good and useful and 2) over the previous 2-3 years, the budget set aside for this purpose has not been used. This is because it has not been well publicised, except at meetings and people tend to forget about it after the meeting. It needs to be publicised better.

Courses are £15 for tenants, including accommodation and meals, breakfast, lunch and dinner.

If you are travelling up the day before (which she did and which you would need to do if you were travelling long distance e.g. from Brighton to Chester) an extra night's bed and breakfast is available at £20 per person. They also make you a sandwich lunch. (She went up on the Sunday before her course and came back on the Tuesday).

Chair took her carer with her (carer had to pay £15.00 too, to cover accommodation and food).

Getting there: Train Brighton to London Victoria, Virgin train Euston to Chester, taxi Chester railway station to Trafford Hall. She booked her train tickets 3 months in advance to get as cheap a rate as possible – it cost £133.00 for two return tickets for her and her carer, Brighton-Chester.

5.4

5.5

Her report on Trafford Hall:

- It was very good.
- It was very disabled-friendly. There are two wet-rooms there which are allocated on a needs basis.
- Courses run 9am-5pm.
- There is wi-fi.
- She met other tenants from all over the country there and found out what tenants/local authorities are doing elsewhere.
- Seating is 'caberet-style' so you can mix with and meet other people.
- She learned how to use 'Survey Monkey' as a tool to get feed-back from tenants who want to get involved but don't want to attend meetings. It's easy to set up.
- She also learned how to set up a web-site and how to set-up a Facebook page.
- At the end of a course, you receive a small grant application form for up to £500.00 which must be used for the course specified on the form and can only be used once by each group.

Trafford Hall also does courses on the following subjects, amidst others:

Money mentoring

- Energy Saving
- Gardening
- Courses for young people suggested the group encourage younger tenants in their respective areas to sign up to one of these courses to recruit some 'young blood' to the tenant movement's cause and reinvigorate it.
- 5.6 She is doing another course with them in September, on anti-social behaviour (ASB).

RM suggested that she should speak to November's City Assembly about ASB after attending this course.

She is also doing a course on 'Engaging Your Local Community with them in September.

She has booked another member of this group, AP, on to a course there.

She urged the group to have a look at Trafford Hall's web-site (details below) and 'go'.

5.7 Trafford Hall's contact details:

Web-site: www.traffordhall.com Telephone: 01244 300246 E-mail: info@traffordhall.com

- 6. Newsletter
- 6.1 Chair reiterated that she is no longer prepared to produce it on her own. This means either:
 - People help
 - Or, newsletter is scrapped
 - Or, have an editorial sub-group, perhaps including BK and AP (Ann Packham) amongst others.

Basically she needs people to do articles, she can't do it all herself.

- RM: For the benefit of visiting senior managers, DC and SP: this newsletter exemplifies how Resident Involvement have empowered BHCC residents. This newsletter is tenant-led. There is no officer involvement. The Resource Centre print it for them. (The Resource Centre is a voluntary body, which BHCC pay to print of this newsletter on behalf of their residents).
- 6.3 RM: Suggested that JM, who has a wealth of nursing knowledge and a nursing background which could be drawn on (e.g. observations, and anecdotes, stories from his experience) could have a column.

JM: Trouble is, has too much on plate already.

BK: A small article?

JM: Sorry, no time. Too much on. Doesn't want to let people down.

Chair: This is the whole problem. People say they don't have time.

6.4 Chair: Just need the information, the copy to put in the newsletter.

MB: Advised that when she is out and about, she tends to size the places she visits up from a TDN perspective and gather information about them.

RM: Asked MB whether prepared to write an article in that case.

MB: Yes. Will write an article and pass on to Chair.

- 6.5 Chair reminded the group that generic contact details for TDN are provided on the newsletter. An answerphone picks up messages left on the group's mobile which 'pings' an e-mail across to the group's generic g-mail account to notify the group about said message. She advised that everyone in the group needed to get themselves set up with a g-mail account. With generic contact details, it doesn't matter whether individual group-members for whatever reason are unable to respond to messages or move-on, others within the group can pick them up and action them.
- 6.6 Chair asked what the group thought of the idea of having an editorial sub-group for the TDN newsletter.

The group supported this idea. BK, JW and MB volunteered to be on this group. It was suggested that AP (who was absent from today's meeting) should join them. Group will self-facilitate via the Resource Centre.

6.7 Newsletter meanwhile will be on the agenda of each meeting.

8. Any other business

8.1 Repairs

Further to the action on p11 (11.1.2) of the previous meeting's minutes, James Cryer, Mears could not be present at this meeting. Tracy Horner, Mears, however has provided the following statement: there is no policy on repairs for the disabled, each case is assessed on its own merit.

8.2 Light-bulb replacement

A hand-out on light bulb replacement was distributed to the group. To summarise it:

 As per p7 of the Tenant's Guide to Repairs, replacement light bulbs are, and always have been the tenant's responsibility.

AGENDA ITEM 34D

- Agreed that Mears will install new 2D bulbs in kitchens and bathrooms where a bulb is under warranty (less than a year old).
- Estates Services will supply and fit a new bulb for residents identified as living in sheltered housing, elderly, vulnerable or disabled (there may be a minimal charge of £5 for the cost of the bulb for this if the resident doesn't have a spare bulb).

You therefore need to let Mears know that you are disabled so that they can put it on your record.

 Communal lighting bulbs are still replaced by Mears and BHCC (unless they are individual security lights which tenants themselves have had fitted, in which case it is the tenant's responsibility).

8.3 TDN Web-site

Action: RM to set up a meeting one Friday between Chair and Alex Allsworth, BHCC's Social Media Officer to help her set up TDN web-site

0. Next meeting will be held on Monday 6 October 2014 at Hampshire Lodge, Hampshire Court, Brighton between 2pm & 4pm

Home Service Improvement Group 12 August 2014

- discussed the New Design Guide Workshop where residents contributed ideas on improving the building of future homes
- added lift maintenance and encased bathroom fittings (2D lights) to action plan
- request to be involved in upcoming procurement process for low voltage electrical works contract
- discussed how Mears manage multi trade repairs and how they are aiming for greater cohesion and improved communication
- updates from Estate Development Budget (EDB) Panel reps
- visit to the repairs desk visits for Home Group members arranged
- looked at the 'Tenant representative's repairs reporting procedure'

Neighbourhood & Community Service Improvement Group 18 Sept 2014

- Recharges Policy; how Housing currently charges tenants for property damage/ changes/ neglect
- discussed current processes and considered possible changes into the future, through a number of scenarios.
- Scenarios the costs implications of:
 - 1. electrician turned away from pre booked rewire
 - 2. parking on grass verges due to lack available space
 - 3. tree damaging pavement is not maintained in 20 years vs 1 year
 - 4. contractors unable to conduct annual boiler service due to state of kitchen
- tenants made aware of potential recharges through the tenant welcome pack
- group felt recharges should be made case by case, but because of time this takes there needs to be a standard approach
- suggestion to have a standard rule, allowing for extenuating circumstances
- staff time before or after a tenant alters a property should be rechargeable
- Do vulnerable people get special dispensation? Housing would have to pay the costs therefore less money available for other tenants

 What warnings, if any, should tenants receive before a fine? Support to find alternative solution should be offered where necessary, but repeat offenders should be sent one warning letter, then re-charged.

Tenancy Service Improvement Group 24 September 2014

- project to address fly tipping continues
- recap following site visit in August
- Resident Involvement Officer & Neighbourhood Officer feedback from door knocking – positive community feel, support for Estate Development Budget (EDB) bid ideas
- planning leafleting / door knock to advertise a local meeting for Buckley Close residents to float idea of amnesty day (Community Clean Up day) and to discuss EDB
- suggestion to publicise the Estate Services furniture recycling service in Homing In
- discussed positive ways to discourage people from fly tipping
- began to think about the upcoming City Assembly breakout group about anti-social behaviour that they will be running

Involvement & Empowerment Service Improvement Group 2 Oct 2014

- Model Constitution and Recognition Policy agreed by Housing Committee's September meeting. Both now sent to Chairs and Secretaries of TRAs.
- City Assembly Sub-Group have been working on City Assembly being held on 15 November. Posters advertising the City Assembly with the agenda now sent.
- working with Resident Involvement Team to use Homing-in, Facebook,
 @BHCCtenants #resident involvement Twitter account, TRA contacts, leaflets,
 posters etc to launch recruitment campaign, inviting residents to get involved in Service Improvement Groups
- working on calendar of city events to raise profile of resident involvement will work with PCSOs, community development workers, community and voluntary sector organisations to identify key dates
- working with the Black and Minority Ethnic Community Partnership to tag resident involvement information session onto their Friday drop-ins

AGENDA ITEM 34E

- gathering case studies of 'what works, what doesn't work' in resident involvement from residents attending I&E breakout session at City Assembly – use this information to market 'ideas that work' to encourage further involvement
- recruiting residents at the City Assembly to join the I&E group to work on a new 'resident involvement hand book'
- Agreed meeting dates for the year ahead: Monday 8 December 2014, Thursday 12 March 2015, Thursday 11 June, Thursday 10 September. All 10am - 12noon at the Housing Centre.

Business & Value for Money Service Improvement Group 29 October 2014

- received an update on the budget workshop held on 1 September.
- report on Resident's Associations Newsletters was given and the group was given the opportunity to present possible suggestions to improve the operation of newsletters in the future.
- an example of the Council's 'Standard Letter' format was discussed, the group gave views on content, style and tone.
- discussed the Council's Quarter 1 Performance Report
- discussed the upcoming City Assembly and topics to discuss at the breakout group.



Brighton & Hove Seaside Community Homes

Latest Information – 13th November 2014

Since Seaside Homes went live in November 2011, we have leased a total of 416 properties and the partnership has now generated just over £21.5 m for the HRA to continue the decent homes work.

Having completed the batch 8 transfer in March, there are no further transfers scheduled to take place until the 1st of September 2015.

Property Details

Property Type	Batch 1 1 st Nov 2011	Batch 2 1 st Feb 2012	Batch 3 30 th Mar 2012	Batch 4 1 st June 2012	Batch 5 1 st Aug 2012	Batch 6 1 st Oct 2012	Batch 7 27 th Mar 2013	Batch 8 17 th Mar 2014	Total
Studio	5	1	5	3	6	8	11	4	43
1 Bedroom	19	21	20	12	27	23	32	29	183
2 Bedroom	20	17	12	18	16	18	13	27	141
3 Bedroom	14	9	3	2	6	3	2	5	44
4 Bedroom	3	0	1	0	1	0	0	0	5
Total									
Properties	61	48	41	35	56	52	58	65	416

The following tables provide a breakdown of the number of refurbished and un-refurbished properties received in each batch and progress made on refurbishment works.

Table 1	Refurbished Properties	Un- refurbished Properties
Batch 1	44	17
Batch 2	8	40
Batch 3	0	41
Batch 4	0	35
Batch 5	3	53
Batch 6	0	52
Batch 7	2	56
Batch 8	43	22
Total	100	316

Table 1 - the breakdown of properties leased to date:

At the time of handover Seaside Homes receives a mix of properties some of which have already undergone refurbishment and are ready to be tenanted and others for which refurbishment is about to commence.

Refurbishment - Progress to date:

Table 2	Refurbishment Works COMPLETED	Refurbishment Works Incomplete
Batch 1	17	0
Batch 2	40	0
Batch 3	41	0
Batch 4	35	0
Batch 5	53	0
Batch 6	52	0
Batch 7	56	0
Batch 8	22	0
Total	316	0

Table 2 – 316 properties were transferred to Seaside as un-refurbished.

The refurbishment programme for batch 8 was completed on the 13th August with the final three properties being handed over almost a month ahead of schedule.

All 416 Seaside properties are now complete and tenanted.

www.seaside-homes.org.uk